ACADEMIC REGULATIONS

AND

COURSE STRUCTURE

MASTER OF COMPUTER APPLICATIONS

(Applicable for the batches admitted from 2011-12)



MALLA REDDY ENGINEERING COLLEGE

(Autonomous)

Affiliated to Jawaharlal Nehru Technological University Hyderabad Hyderabad

MALLA REDDY ENGINEERING COLLEGE

(Autonomous)

Hyderabad - 500 014, A. P.
August/September 2011

Academic Regulations 2011 for M.C.A. (Regular)

(Effective for the students admitted into first year from the academic year 2011-2012)

The MCA Degree of the Jawaharlal Nehru Technological University, Hyderabad, offered by MALLA REDDY ENGINEERING COLLEGE, Hyderabad, shall be conferred on the candidates who are admitted to the program and fulfill all the requirements for the award of the Degree:

1.0 ELIGIBILITY FOR ADMISSIONS

Admission to the above program shall be made subject to the eligibility, qualifications and specializations prescribed by the University from time to time.

Admissions shall be made on the basis of merit rank obtained by the qualifying candidate at ICET examination or at an Entrance Test conducted by the university subject to reservations prescribed by the university from time to time.

2.0 AWARD OF MCA DEGREE

- 2.1 A candidate shall be declared eligible for the award of MCA degree, if he pursues a course of study and completes it successfully for not less than three academic years and not more than six academic years.
- A candidate, who fails to fulfill all the academic requirements for the award of the degree within SIX academic years from the year of their admission, shall forfeit his seat in MCA course.
- 2.3 The minimum instruction days for each semester shall be 90 days.
- 2.4 The candidate shall register for 119 credits and secure 119 credits.

3.0 ATTENDANCE

- 3.1 A candidate shall be deemed to have eligibility to write end semester examinations if he has put in a minimum of 75% of attendance in aggregate of all the subjects.
- 3.2 Condonation of shortage of attendance up to 10%, i.e., 65% and above and below 75% may be given by the College Academic Committee consisting of Principal, Head of the Department and a senior faculty member.
- 3.3 Condonation of shortage of attendance shall be granted only on genuine and valid reasons on representation by the candidate with supporting evidence.
- 3.4 Shortage of attendance below 65% shall in no case be condoned.
- 3.5 A candidate shall not be promoted to the next semester unless he fulfills the attendance requirements of the previous semester.

4.0 EVALUATION AND ACADEMIC REQUIREMENTS:

The performance of the candidate in each semester shall be evaluated subject-wise, with a maximum of 100 marks for theory and 100 marks for practical, on the basis of the Internal Evaluation and End Semester Examination

- 4.1 For the theory subjects 60 marks shall be awarded based on the performance in the End Semester Examination. 40 marks shall be awarded based on a internal evaluation. Internal evaluation shall be made based on the better of the marks secured in the two Mid-Term Examinations conducted one in the middle of the semester and the other immediately after the completion of the instruction. Each midterm examination shall be conducted for the duration of 120 minutes with 4 questions to be answered out of 6 questions.
- 4.2 For practical subjects, 60 marks shall be awarded based on the performance in the End Semester Examinations, 40 marks shall be awarded based on the day-to-day performance as Internal Marks.

- 4.3 There shall be a seminar presentation in VI semester .For Seminar there will be only internal evaluation of 50 marks. A candidate has to secure a minimum of 50% to be declared successful. The assessment will be made by a Board consisting of Head of the Department and two other internal staff members of the department.
- 4.4 A candidate shall be deemed to have secured the minimum academic requirements in a subject if he secures a minimum of 40% of marks in the End Examination and a minimum aggregate of 50% of the total marks in the End Semester Examination and Internal Evaluation taken together.
- 4.5 A candidate shall be promoted from II year to III year, only if he earns 40 credits from
 - i. One Regular and Two Supplementary Examinations of I year I semester,
 - ii. One Regular and Two Supplementary Examinations of I year II semester and,
 - iii. One Regular Examinations of II year I semester, Irrespective of whether the candidate takes the examinations or not,
- In case the candidate does not secure the minimum academic requirement in any subject (as specified in 4.5) he has to reappear for the End Examination in that subject. A Candidate shall be given one chance to re-register for each subject provided the internal marks secured by a candidate are less than 50% and he has failed in the end examination. In such case candidate must re-register for the subject(s) and secure required minimum attendance. The attendance of re-registered subject(s) shall be calculated separately to decide upon the eligibility for writing the end examination in those subject(s). In the event of taking another chance, the internal marks and the end examination marks obtained in the previous attempt are nullified.

Conditions to avail the benefit of Improvement of Internal Marks:

- i. The candidate should have completed the course work in the college.
- ii. The candidate should pass all the subjects for which the internal marks secured are more than 50%, before availing the benefit of improvement of internal marks.
- iii. The candidate will be given only one chance for each subject for improvement of internal marks for a maximum of three subjects provided the internal marks secured are less than 50% in each subject and the candidate has failed in the end examination.
- iv. In the event of availing improvement of internal marks, the internal marks and the end examination marks, secured in the previous attempt are cancelled.
- v. For each subject, the candidate has to pay a fee equivalent to one-third of the semester fee, and the amount is to be remitted in the form of DD in favour of the Principal, MALLA REDDY ENGINEERING COLLEGE, payable at Hyderabad.
- 4.7 A Candidate shall be allowed to submit the project report only after fulfilling the attendance requirements of all the semesters. The viva-voce examination shall be conducted at the end of the course work and after the completion of the end semester examination of the final semester.
- 4.8 Laboratory examination for MCA course must be conducted by two Examiners, one of them being Laboratory Class Teacher and second examiner shall be other than Class Teacher.
- 4.9 i. A candidate shall register and put up minimum attendance in all 119 credits and earns the 119 credits. Marks obtained in all 103 credits (excluding PG Project/Dissertation) shall be considered for the calculation of percentage of marks.
 - ii. Candidates who fail to earn 119 credits as indicated in the course structure within six academic years from the year of their admission shall forfeit their seat in MCA course and their admission shall stand cancelled.

5.0 EVALUATION OF PROJECT WORK:

Every candidate shall be required to submit thesis or dissertation after taking up a topic approved by the Project Review Committee.

- 5.1 A Project Review Committee (PRC) of the college is to be constituted with Principal/Director as chairperson, head of the department, which is offering PG program, and two other senior faculty members of the department offering MCA.
- Registration of Project work: A Candidate is permitted to register for the project work after satisfying the attendance requirement of all the subjects (theory and practical subjects).
- 5.3 After satisfying 5.2, a candidate has to submit, in consultation with his project supervisor, the title, objective and plan of action of his project work to the Departmental Committee for its approval. Only after obtaining the approval of Departmental Committee the candidate can initiate the Project work.
- 5.4 If a candidate wishes to change his supervisor or topic of the project he can do so with approval of Departmental Committee. However, the Departmental Committee shall examine whether the change of topic/supervisor leads to a major change of his initial plans of project proposal. If so, his date of registration for the project work starts from the date of change of Supervisor or topic as the case may be.
- 5.5 A candidate shall submit status report (in a bound-form) in two stages at least a gap of 3 months between them.
- The work on the project shall be initiated in the beginning of the third year second semester and the duration of the project is for one semester. A candidate is eligible to submit his PG Project Work/Thesis/Dissertation, only after successful completion of the theory and practical courses, after getting the approval of PRC, and not earlier than 20 weeks from the date of registration of such PG Project work. For the approval of PRC, the candidate shall submit the draft copy of thesis to the Principal/Director (through Head of the Department) and shall make an oral presentation before the PRC.
- 5.7 Three copies of Project Thesis, certified by the supervisor shall be submitted to the College.
- 5.8 The thesis shall be adjudicated by one examiner selected by the College. For this, Head of the department shall submit a panel of 5 examiners, who are eminent in that field with the help of the concerned guide.
- 5.9 If the report of the examiner is not favourable, the candidate shall revise and resubmit the Thesis, in the time frame as described by PRC. If the report of the examiner is unfavourable again, the thesis shall be summarily rejected.
- 5.10 If the report of the examiner is favourable, viva-voce examination shall be conducted by a board consisting of the supervisor, Head of the Department and the examiner who adjudicated the Thesis.

 The Board shall jointly report candidates work as:
 - A. Excellent
 - B. Good
 - C. Satisfactory
 - D. Unsatisfactory

Head of the Department shall coordinate and make arrangements for the conduct of viva-voce examination. If the report of the viva-voce is unsatisfactory, the candidate will retake the viva-voce examination after three months. If he fails to get satisfactory report at the second viva-voce examination, he will not be eligible for the award of the degree.

6.0 AWARD OF DEGREE & CLASS:

After the candidate has satisfied the requirements prescribed for the completion of the program and is eligible for the award of MCA Degree, he shall be placed in one of the following four classes.

Class Awarded	% of marks to be secured
First class with Distinction	70% and above
First Class	Below 70% but not less than 60%
Second class	Below 60% but not less than 50%
Fail	Below 50%

(The marks in internal evaluation and end examination shall be shown separately in the marks memorandum).

7.0 WITHHOLDING OF RESULTS:

If the candidate has not paid any dues to the university or if any case of indiscipline is pending against him, the result of the candidate will be withheld and he will not be allowed into the next semester. The issue of degree is liable to be withheld in such cases.

8.0 TRANSITORY REGULATIONS:

Candidates who have discontinued or have been detained for want of attendance or who have failed after having undergone the course are eligible for admission to the same or equivalent subjects as and when subjects are offered, subject to a maximum of two subjects at a time.

9.0 GENERAL:

- 9.1 The academic regulations should be read as a whole for purpose of any interpretation.
- 9.2 In case of any doubt or ambiguity in the interpretation of the above rules, the decision of the Principal is final.
- 9.3 The College may change or amend the academic regulations and syllabus at any time and the changes and amendments made shall be applicable to all the candidates with effect from the date notified by the College.
- 9.4 Wherever the word he, him or his occur, it will also include she, her and hers.
- 9.5 There shall be no transfers to any college of Jawaharlal Nehru Technological University, Hyderabad.

MALPRACTICES RULES

DISCIPLINARY ACTION FOR / IMPROPER CONDUCT IN EXAMINATIONS

	Nature of Malpractices/ Improper conduct	Punishment
	If the candidate:	
1. (a)	Possesses or keeps accessible in examination hall, any paper, note book, programmable calculators, Cell phones, pager, palm computers or any other form of material concerned with or related to the subject of the examination (theory or practical) in which he is appearing but has not made use of (material shall include any marks on the body of the candidate which can be used as an aid in the subject of the examination)	Expulsion from the examination hall and cancellation of the performance in that subject only.
(b)	Gives assistance or guidance or receives it from any other candidate orally or by any other body language methods or communicates through cell phones with any candidate or persons in or outside the exam hall in respect of any matter.	Expulsion from the examination hall and cancellation of the performance in that subject only of all the candidates involved. In case of an outsider, he will be handed over to the police and a case is registered against him.
2.	Has copied in the examination hall from any paper, book, programmable calculators, palm computers or any other form of material relevant to the subject of the examination (theory or practical) in which the candidate is appearing.	Expulsion from the examination hall and cancellation of the performance in that subject and all other subjects the candidate has already appeared including practical examinations and project work and shall not be permitted to appear for the remaining examinations of the subjects of that Semester/year.
		The Hall Ticket of the candidate is to be cancelled.
3.	Impersonates any other candidate in connection with the examination.	The candidate who has impersonated shall be expelled from examination hall. The candidate is also debarred and forfeits the seat. The performance of the original candidate, who has been impersonated, shall be cancelled in all the subjects of the examination (including practical's and project work) already appeared and shall not be allowed to appear for examinations of the remaining subjects of that semester/year. The candidate is also debarred for two consecutive semesters from class work and all End examinations. The continuation of the course by the candidate is subject to the academic regulations in connection with forfeiture of seat. If the imposter is an outsider, he will be handed over to the police and a case is registered against him.

4.	Smuggles in the Answer book or additional sheet or takes out or arranges to send out the question paper during the examination or answer book or additional sheet, during or after the examination.	Expulsion from the examination hall and cancellation of performance in that subject and all the other subjects the candidate has already appeared including practical examinations and project work and shall not be permitted for the remaining examinations of the subjects of that semester/year. The candidate is also debarred for two consecutive semesters from class work and all End examinations. The continuation of the course by the candidate is subject to the academic regulations in connection with forfeiture of seat.
5.	Uses objectionable, abusive or offensive language in the answer paper or in letters to the examiners or writes to the examiner requesting him to award pass marks.	Cancellation of the performance in that subject.
6.	Refuses to obey the orders of the Principal/Controller of examinations any officer on duty or misbehaves or creates disturbance of any kind in and around the examination hall or organizes a walk out or instigates others to walk out, or threatens the officer-in charge or any person on duty in or outside the examination hall of any injury to his person or to any of his relations whether by words, either spoken or written or by signs or by visible representation, assaults the officer-in-charge, or any person on duty in or outside the examination hall or any of his relations, or indulges in any other act of misconduct or mischief which result in damage to or destruction of property in the examination hall or any part of the College campus or engages in any other act which in the opinion of the officer on duty amounts to use of unfair means or misconduct or has the tendency to disrupt the orderly conduct of the examination.	In case of students of the college, they shall be expelled from examination halls and cancellation of their performance in that subject and all other subjects the candidate(s) has (have) already appeared and shall not be permitted to appear for the remaining examinations of the subjects of that semester/year. The candidates also are debarred and forfeit their seats. In case of outsiders, they will be handed over to the police and a police case is registered against them.
7.	Leaves the exam hall taking away answer script or intentionally tears of the script or any part thereof inside or outside the examination hall.	Expulsion from the examination hall and cancellation of performance in that subject and all the other subjects the candidate has already appeared including practical examinations and project work and shall not be permitted for the remaining examinations of the subjects of that semester/year. The candidate is also debarred for two consecutive semesters from class work and all End examinations. The continuation of the course by the candidate is subject to the academic regulations in connection with forfeiture of seat.
8.	Possess any lethal weapon or firearm in the examination hall.	Expulsion from the examination hall and cancellation of the performance in that subject and all other subjects the candidate has already appeared including practical examinations and project work and shall not be permitted for the remaining examinations of the subjects of that

		semester/year. The candidate is also debarred
		and forfeits the seat.
9.	If student of the college, who is not a candidate for the particular examination or any person not connected with the college indulges in any malpractice or improper conduct mentioned in clause 6 to 8.	Student of the colleges expulsion from the examination hall and cancellation of the performance in that subject and all other subjects the candidate has already appeared including practical examinations and project work and shall not be permitted for the remaining examinations of the subjects of that semester/year. The candidate is also debarred and forfeits the seat.
		Person(s) who do not belong to the College will be handed over to police and, a police case will be registered against them.
10.	Comes in a drunken condition to the examination hall.	Expulsion from the examination hall and cancellation of the performance in that subject and all other subjects the candidate has already appeared including practical examinations and project work and shall not be permitted for the remaining examinations of the subjects of that semester/year.
11.	Copying detected on the basis of internal evidence, such as, during valuation or during special scrutiny.	Cancellation of the performance in that subject and all other subjects the candidate has appeared including practical examinations and project work of that semester/year examinations.
12.	If any malpractice is detected which is not covered in the above clauses 1 to 11 shall be reported to the Principal/Controller of examination for further action to award suitable punishment.	

Malpractices identified by squad or special invigilators

Punishments to the candidates as per the above guidelines.

MALLA REDDY ENGINEERING COLLEGE (Autonomous)

II Year Scheme MCA II Year I Semester

Subject Code	Subject Title		P	C
MR11PA10	Data Base Management Systems	4	-	3
MR11PA11	Computer Networks		-	3
MR11PA12	Linux Programming		-	3
MR11PA13	Software Engineering		-	3
MR11PA14	Java Programming		-	3
MR11PA15	Data Base Management Systems Lab		6	2
MR11PA16	Java and Linux Programming Lab		6	2

MCA II Year II Semester

Subject Code	Subject Title		P	C
MR11PA17	Data Warehousing and Data Mining		-	3
MR11PA18	Web Technologies	4	-	3
MR11PA19	Information Security	4	-	3
	Elective –I	4	-	3
MR11PB50	Management Information Systems			
MR11PA20	Scripting Languages			
MR11PA21	Computer Graphics			
MR11PA22	E-Commerce			
	Elective –II	4	-	3
MR11PA23	Distributed Systems			
MR11PA24	Software Project Management			
MR11PA25	Soft Computing			
MR11PA26	Compiler Design			
MR11PA27	Web Technologies Lab	-	6	2
MR11PA28	Data Warehousing & Data Mining and Information Security Lab		6	2

L-Lecture P-Practical T-Tutorial C-Credit

MALLA REDDY ENGINEERING COLLEGE (Autonomous)

III Year Scheme

MCA III Year I Semester

Subject Code	Subject Code Subject Title		P	C
MR11PA29	Mobile Application development	4	-	3
MR11PA30	Software Testing Methodologies	4	-	3
MR11PA31	Object-Oriented Analysis and Design (using UML)	4	-	3
	Elective-III	4	-	3
MR11PA32	Ethical Hacking			
MR11PA33	Multimedia and Rich Internet Applications			
MR11PA34	Information Retrieval Systems			
MR11PA35	Semantic Web and Social Networks			
	Elective-IV	4	_	3
MR11PA36	Web Services			
MR11PA37	Human Computer Interaction			
MR11PA38	Design Patterns			
MR11PA39	Distributed Databases			
MR11PA40	Mobile Application Development Lab	-	6	2
MR11PA41	Software Testing Methodologies and UML Lab		6	2

MCA III Year II Semester

Code	Subject		
	Seminar	4	
	Dissertation/Thesis Excellent/Good/Satisfactory/Not-Satisfactory	16	

L-Lecture P-Practical T-Tutorial C-Credit

MALLA REDDY ENGINEERING COLLEGE (Autonomous)

MCA II Year I Semester

L T/P C
4 -/- 3

DATA BASE MANAGEMENT SYSTEMS

UNIT I

Data base System Applications, Purpose of Database Systems, View of Data – Data Abstraction, Instances and Schemas, Data Models – the ER Model, Relational Model, Other Models – Database Languages – DDL,DML, Database Access from Applications Programs, Transaction Management, Data Storage and Querying, Database Architecture, Database Users and Administrators, History of Data base Systems. Introduction to Data base design, ER diagrams, Beyond ER Design, Entities, Attributes and Entity sets, Relationships and Relationship sets, Additional features of ER Model, Conceptual Design with the ER Model, Conceptual Design for Large enterprises. Relational Model: Introduction to the Relational Model – Integrity Constraints Over Relations, Enforcing Integrity constraints, Querying relational data, Logical data base Design, Introduction to Views – Destroying /altering Tables and Views.

UNIT II

Relational Algebra and Calculus: Relational Algebra – Selection and Projection, Set operations, Renaming, Joins, Division, Examples of Algebra Queries, Relational calculus – Tuple relational Calculus – Domain relational calculus – Expressive Power of Algebra and calculus. Form of Basic SQL Query – Examples of Basic SQL Queries, Introduction to Nested Queries, Correlated Nested Queries, Set – Comparison Operators, Aggregate Operators, NULL values – Comparison using Null values – Logical connectives – AND, OR and NOT – Impact on SQL Constructs, Outer Joins, Disallowing NULL values, Complex Integrity Constraints in SQL Triggers and Active Data bases.

UNIT III

Introduction to Schema Refinement – Problems Caused by redundancy, Decompositions – Problem related to decomposition, Functional Dependencies - Reasoning about FDS, Normal Forms – FIRST, SECOND, THIRD Normal forms – BCNF –Properties of Decompositions- Loss less- join Decomposition, Dependency preserving Decomposition, Schema Refinement in Data base Design – Multi valued Dependencies – FOURTH Normal Form, Join Dependencies, FIFTH Normal form, Inclusion Dependencies.

UNIT IV

Overview of Transaction Management: The ACID Properties, Transactions and Schedules, Concurrent Execution of Transactions – Lock Based Concurrency Control, Deadlocks – Performance of Locking – Transaction Support in SQL.

Concurrency Control: Serializability, and recoverability – Introduction to Lock Management – Lock Conversions, Dealing with Deadlocks, Specialized Locking Techniques – Concurrency Control without Locking.

Crash recovery: Introduction to Crash recovery, Introduction to ARIES, the Log , Other Recovery related Structures, the Write-Ahead Log Protocol, Check pointing, recovering from a System Crash, Media recovery

UNIT V

Overview of Storage and Indexing: Data on External Storage, File Organization and Indexing – Clustered Indexes, Primary and Secondary Indexes, Index data Structures – Hash Based Indexing, Tree-based Indexing, Comparison of File Organizations.

Storing data: Disks and Files: -The Memory Hierarchy – Redundant Arrays of Independent Disks. Tree Structured Indexing: Intuitions for tree Indexes, Indexed Sequential Access Methods (ISAM)

B+ Trees: A Dynamic Index Structure, Search, Insert, Delete.

Hash Based Indexing: Static Hashing, Extendable hashing, Linear Hashing, Extendable vs. Linear Hashing.

TEXT BOOKS:

- 1. Data base Management Systems, Raghu Ramakrishnan, Johannes Gehrke, TMH, 3rd Edition, 2003.
- 2. Data base System Concepts, A. Silberschatz, H. F. Korth, S. Sudarshan, McGraw hill, 6th edition, 2006.
- 3. Fundamentals of Database Systems 5th edition., Ramez Elmasri, Shamkant B. Navathe, Pearson Education, 2008.

- 1. Introduction to Database Systems, C. J. Date, Pearson Education.
- 2. Database Management System Oracle SQL and PL/SQL,P. K. Das Gupta, PHI.
- 3. Database System Concepts, Peter Rob & Carlos Coronel, Cengage Learning, 2008.
- 4. Data base Systems, A Practical approach to Design Implementation and Management, Fourth edition, Thomas Connolly, Carolyn Begg, Pearson education.
- 5. SQL & PL/SQL for Oracle 10g, Black Book, Deshpande, Dream Tech,2007.
- 6. Fundamentals of Relational Database Management Systems, S. Sumathi, S. Esakkirajan, Springer.
- 7. Introduction to Database Management, M.L.Gillenson and others, Wiley Student Edition.
- 8. Database Development and Management, Lee Chao, Auerbach Publications, Taylor & Francis Group.

MALLA REDDY ENGINEERING COLLEGE (Autonomous)

MCA II Year I Semester

L T/P C
4 -/- 3

COMPUTER NETWORKS

UNIT I

Introduction to Networks, internet, protocols and standards, the OSI model, layers in OSI model, TCP/IP suite, Addressing, Analog and digital signals.

Physical Layer: digital transmission, multiplexing, transmission media, circuit switched networks, Datagram networks, virtual circuit networks, switch and Telephone network.

UNIT II

Data link layer: Introduction, Block coding, cyclic codes, checksum, framing, flow and error control, Noiseless channels, noisy channels, HDLC, point to point protocols Medium Access sub layer: Random access, controlled access, channelization, IEEE standards, Ethernet, Fast Ethernet, Giga-Bit Ethernet, wireless LANs.

UNIT III

Connecting LANs, backbone networks and virtual LANs, Wireless WANs, SONET, frame relay and ATM. Network Layer: Logical addressing, internetworking, tunneling, address mapping, ICMP, IGMP, forwarding, uni-cast routing protocols, multicast routing protocols.

UNIT IV

Transport Layer: Process to process delivery, UDP and TCP protocols, SCTP, data traffic, congestion, congestion control, QoS, integrated services, differentiated services, QoS in switched networks.

UNIT V

Application Layer – Domain name space, DNS in internet, electronic mail, FTP, WWW, HTTP, SNMP, multi-media, network security

TEXT BOOKS:

- 1. Data Communications and Networking Behrouz A. Forouzan, Fourth Edition TMH, 2006.
- 2. Computer Networks -- Andrew S Tanenbaum, 4th Edition. Pearson Education/PHI

- 1. An Engineering Approach to Computer Networks-S.Keshav,2nd Edition, Pearson Education.
- 2. Understanding communications and Networks,3rd Edition, W.A. Shay, Cengage Learning.
- 3. Computer and Communication Networks Nader F. Mir, Person Education

MALLA REDDY ENGINEERING COLLEGE (Autonomous)

MCA II Year I Semester

L T/P C
4 -/- 3

LINUX PROGRAMMING

UNIT I

Linux Utilities-File handling utilities, Security by file permissions, Process utilities, Disk utilities, Networking commands, Filters, Text processing utilities and Backup utilities, sed – scripts, operation, addresses, commands, applications, awk – execution, fields and records, scripts, operation, patterns, actions, functions, using system commands in awk.

Working with the Bourne again shell(bash): Introduction, shell responsibilities, pipes and input Redirection, output redirection, here documents, running a shell script, the shell as a programming language, shell meta characters, file name substitution, shell variables, command substitution, shell commands, the environment, quoting, test command, control structures, arithmetic in shell, shell script examples, interrupt processing, functions, debugging shell scripts.

UNIT II

Linux Files: File Concept, File System Structure, Inodes, File types, The standard I/O (fopen, fclose, fflush, fseek, fgetc, getc, getchar, fputc, putchar, fgets, gets etc.), formatted I/O, stream errors, kernel support for files, System calls, library functions, file descriptors, low level file access - usage of open, creat, read, write, close, lseek, stat family, umask, dup, dup2, fcntl, file and record locking.

file and directory management - chmod, chown, links(soft links & hard links - unlink, link, symlink), mkdir, rmdir, chdir, getcwd, Scanning Directories-opendir, readdir, closedir, rewinddir, seekdir, telldir functions.

UNIT III

Linux Process – Process concept, Kernel support for process, process attributes, process hierarchy, process states, process composition, process control - process creation, waiting for a process, process termination, zombie process, orphan process, system call interface for process management-fork, vfork, exit, wait, waitpid, exec family, system.

Linux Signals – Introduction to signals, Signal generation and handling, Kernel support for signals, Signal function, unreliable signals, reliable signals, kill, raise, alarm, pause, abort, sleep functions.

UNIT IV

Interprocess Communication: Introduction to IPC, IPC between processes on a single computer system, IPC between processes on different systems, pipes, FIFOs, Introduction to three types of IPC(Linux)-message queues, semaphores and shared memory.

Message Queues- Kernel support for messages, Linux APIs for messages, client/server example.

Semaphores-Kernel support for semaphores, Linux APIs for semaphores, file locking with semaphores.

Shared Memory- Kernel support for shared me mory, Linux APIs for shared memory, semaphore and shared memory example.

UNIT V

Multithreaded Programming – Differences between threads and processes, Thread structure and uses, Threads and Lightweight Processes, POSIX Thread APIs, Creating Threads, Thread Attributes, Thread Synchronization with semaphores and with Mutexes, Example programs.

Sockets: Introduction to Linux Sockets, Socket system calls for connection oriented protocol and connectionless protocol, example-client/server programs.

TEXT BOOKS:

- 1. Unix System Programming using C++, T. Chan, PHI.
- 2. Unix Concepts and Applications, 4th Edition, Sumitabha Das, TMH, 2006.
- 3. Beginning Linux Programming, 4th Edition, N.Matthew, R.Stones, Wrox, Wiley India 2008.

- 1. Linux System Programming, Robert Love, First Edition, O'Reilly, 2007.
- 2. Unix Network Programming, W.R.Stevens, PHI.
 3. Unix for programmers and users, 3rd Edition, Graham Glass, King Ables, Pearson Education, 2003.
 4. Advanced Programming in the Unix environment, 2nd Edition, W.R.Stevens, Pearson Education.
 5. System Programming with C and Unix, A.Hoover, Pearson.

- 6. Unix Programming, Kumar Saurabh, 1st Edition, Wiley India pvt Ltd.
- 7. Unix and Shell programming, B.A.Forouzan and R.F.Gilberg, Cengage Learning.

MALLA REDDY ENGINEERING COLLEGE (Autonomous)

MCA II Year I Semester

L T/P C
4 -/- 3

SOFTWARE ENGINEERING

UNIT I

Introduction to Software Engineering: The evolving role of software, Changing Nature of Software, legacy software, Software myths.

A Generic view of process: Software engineering- A layered technology, a process framework, The Capability Maturity Model Integration (CMMI), Process patterns, process assessment, personal and team process models. Process models: The waterfall model, Incremental process models, Evolutionary process models, Specialized process models, The Unified process.

UNIT II

Software Requirements: Functional and non-functional requirements, User requirements, System requirements, Interface specification, the software requirements document.

Requirements engineering process: Feasibility studies, Requirements elicitation and analysis, Requirements validation, Requirements management.

System models: Context Models, Behavioral models, Data models, Object models, structured methods.

UNIT III

Design Engineering: Design process and Design quality, Design concepts, the design model, pattern based software design.

Creating an architectural design: software architecture, Data design, Architectural styles and patterns, Architectural Design, assessing alternative architectural designs, mapping data flow into a software architecture. Modeling component-level design: Designing class-based components, conducting component - level design, Object constraint language, designing conventional components.

Performing User interface design : Golden rules, User interface analysis and design, interface analysis, interface design steps, Design evaluation.

UNIT IV

Testing Strategies: A strategic approach to software testing, test strategies for conventional software, Black-Box and White-Box testing, Validation testing, System testing, the art of Debugging.

Product metrics: Software Quality, Frame work for Product metrics, Metrics for Analysis Model, Metrics for Design Model, Metrics for source code, Metrics for testing, Metrics for maintenance.

Metrics for Process and Products: Software Measurement, Metrics for software quality.

UNIT V

Risk management: Reactive vs Proactive Risk strategies, software risks, Risk identification, Risk projection, Risk refinement, RMMM, RMMM Plan.

Quality Management: Quality concepts, Software quality assurance, Software Reviews, Formal technical reviews, Statistical Software quality Assurance, Software reliability, The ISO 9000 quality standards.

TEXT BOOKS:

- 1.Software Engineering : A practitioner's Approach, Roger S Pressman, sixth edition. McGrawHill International Edition, 2005
- 2. Software Engineering, Ian Sommerville, seventh edition, Pearson education, 2004.

- 1. Software Engineering, A Precise Approach, Pankaj Jalote, Wiley India, 2010.
- 2. Software Engineering: A Primer, Waman S Jawadekar, Tata McGraw-Hill, 2008
- 3. Fundamentals of Software Engineering, Rajib Mall, PHI, 2005
- 4. Software Engineering, Principles and Practices, Deepak Jain, Oxford University Press.
- 5. Software Engineering 1: Abstraction and modeling, Diner Bjorner, Springer International edition, 2006.
- 6. Software Engineering2: Specification of systems and languages, Diner Bjorner, Springer International edition, 2006.
- 7. Software Engineering Foundations, Yingxu Wang, Auerbach Publications, 2008.
- 8. Software Engineering Principles and Practice Hans Van Vliet,3rd edition, John Wiley & Sons Ltd.

MALLA REDDY ENGINEERING COLLEGE (Autonomous)

MCA II Year I Semester

L T/P C
4 -/- 3

JAVA PROGRAMMING

UNIT I

Java Basics - History of Java, Java buzzwords, comments, data types, variables, constants, scope and life time of variables, operators, operator hierarchy, expressions, type conversion and casting, enumerated types, control flow-block scope, conditional statements, loops, break and continue statements, simple java program, arrays, input and output, formatting output, Review of OOP concepts, encapsulation, inheritance, polymorphism, classes, objects, constructors, methods, parameter passing, static fields and methods, access control, this reference, overloading methods and constructors, recursion, garbage collection, building strings, exploring string class, Enumerations, autoboxing and unboxing, Generics.

UNIT II

Inheritance – Inheritance concept, benefits of inheritance, Super classes and Sub classes, Member access rules, Inheritance hierarchies, super uses, preventing inheritance: final classes and methods, casting, polymorphism- dynamic binding, method overriding, abstract classes and methods, the Object class and its methods.

Interfaces – Interfaces vs. Abstract classes, defining an interface, implementing interfaces, accessing implementations through interface references, extending interface.

Inner classes – Uses of inner classes, local inner classes, anonymous inner classes, static inner classes, examples.

Packages- Defining, Creating and Accessing a Package, Understanding CLASSPATH, importing packages.

UNIT III

Data structures creation and manipulation in java – Introduction to Java Collections, Overview of Collection frame work, Commonly used Collection classes – Array List, Linked List, Hash Set, Hash Map, Tree Map, Collection Interfaces – Collection, Set, List, Map, Legacy Collection classes – Vector, Hash table, Stack, Dictionary(abstract), Enumeration interface, Iteration over Collections – Iterator interface, List Iterator interface. Other Utility classes – String Tokenizer, Formatter, Random, Scanner, Observable, Using java.util. Files – streams- byte streams, character streams, text Input/output, binary input/output, random access file operations, File management using File class, Using java.io. Networking in Java – Introduction, Manipulating URLs, Ex. Client/Server Interaction with Stream Socket Connections, Connectionless Client/Server Interaction with Datagrams, Using java.net.

UNIT IV

Exception handling — Dealing with errors, benefits of exception handling, the classification of exceptions-exception hierarchy, checked exceptions and unchecked exceptions, usage of try, catch, throw, throws and finally, rethrowing exceptions, exception specification, built in exceptions, creating own exception sub classes, Guide lines for proper use of exceptions. Multithreading - Differences between multiple processes and multiple threads, thread states, creating threads, interrupting threads, thread priorities, synchronizing threads, interthread communication, thread groups, daemon threads.

UNIT V:

GUI Programming with Java - The AWT class hierarchy, Introduction to Swing, Swing vs. AWT,MVC architecture, Hierarchy for Swing components, Containers – Top-level containers – JFrame, JApplet, JWindow, JDialog, Light weight containers – JPanel, A simple swing application, Overview of several swing components-Jbutton, JToggleButton, JCheckBox, JRadioButton, JLabel, JTextField, JTextArea, JList, JComboBox, JMenu, Java's Graphics capabilities – Introduction, Graphics contexts and Graphics objects, color control, Font control, Drawing lines, rectangles and ovals, Drawing arcs, Layout management - Layout manager types – border, grid, flow, box. Event Handling - Events, Event sources, Event classes, Event Listeners, Relationship between Event sources and Listeners, Delegation event model, Semantic and Low-level events, Examples: handling a button click, handling mouse and keyboard events, Adapter classes.

Applets – Inheritance hierarchy for applets, differences between applets and applications, life cycle of an applet - Four methods of an applet, Developing applets and testing, passing parameters to applets, applet security issues..

TEXT BOOKS:

- 1. Java: the complete reference, 7th editon, Herbert Schildt, TMH.
- 2. Java for Programmers, P.J. Deitel and H.M. Deitel, Pearson education / Java: How to Program P.J.Deitel and H.M.Deitel, 8th edition, PHI.

- 1. Java Programming, D.S. Malik, Cengage Learning.
- 2. Core Java, Volume 1-Fundamentals, eighth edition, Cay S. Horstmann and Gary Cornell, pearson eduction.
- 3. An introduction to Java programming and object oriented application development, R.A. Johnson-Cengage Learning.
- 4. Advanced Programming in Java2, K. Somasundaram, Jaico Publishing House.
- 5. Starting out with Java, T.Gaddis, Dreamtech India Pvt. Ltd.
- 6. Object Oriented Programming with Java, R. Buyya, S.T. Selvi, X. Chu, TMH.
- 7. Object Oriented Programming through Java, P. Radha Krishna, Universities Press.
- 8. An introduction to programming and OO design using Java, J.Nino, F.A. Hosch, John Wiley &Sons.
- 9. Java and Object Orientation, an introduction, John Hunt, second edition, Springer.
- 10. Maurach's Beginning Java2, D. Lowe, J. Murach, A. Steelman, SPD.
- 11. Programming with Java, M.P. Bhave, S.A. Patekar, Pearson Education

MALLA REDDY ENGINEERING COLLEGE (Autonomous)

MCA II Year I Semester

L T/P C
- -/3 2

DATABASE MANAGEMENT SYSTEMS LAB

Objective: This lab enables the students to practice the concepts learnt in the subject DBMS by developing a database for an example company named "Roadway Travels" whose description is as follows. The student is expected to practice the designing, developing and querying a database in the context of example database "Roadway travel". Students are expected to use "MySQL" database.

Roadway Travels

"Roadway Travels" is in business since 1997 with several buses connecting different places in India. Its main office is located in Hyderabad.

The company wants to computerize its operations in the following areas:

- Reservations
- Ticketing
- Cancellations

Reservations:

Reservations are directly handled by booking office. Reservations can be made 60 days in advance in either cash or credit. In case the ticket is not available, a wait listed ticket is issued to the customer. This ticket is confirmed against the cancellation.

Cancellation and Modifications:

Cancellations are also directly handed at the booking office. Cancellation charges will be charged.

Wait listed tickets that do not get confirmed are fully refunded.

Week1: E-R Model

Analyze the problem carefully and come up with the entities in it. Identify what data has to be persisted in the database. This contains the entities, attributes etc. Identify the primary keys for all the entities. Identify the other keys like candidate keys, partial keys, if any.

3. Passenger

Example: Entities:

1. BUS 2. Ticket

PRIMARY KEY ATTRIBUTES:

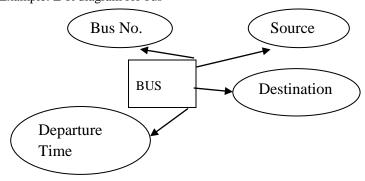
- 1. Ticket ID (Ticket Entity)
- 2. Passport ID (Passenger Entity)

Apart from the above mentioned entities you can identify more. The above mentioned are few.

Week2: Concept design with E-R Model

Relate the entities appropriately. Apply cardinalities for each relationship. Identify strong entities and weak entities (if any). Indicate the type of relationships (total /partial). Try to incorporate generalization, aggregation, specialization etc wherever required.

Example: E-R diagram for bus



Week3: Relational Model

Represent all the entities (Strong, Weak) in tabular fashion. Represent relationships in a tabular fashion. There are different ways of representing relationships as tables based on the cardinality. Represent attributes as columns in tables or as tables based on the requirement. Different types of attributes (Composite, Multivalued, and . Derived) have different way of representation

Example: The passenger tables look as below. This is an example. You can add more attributes based on your E-R model

Passenger

Name	Age	Sex	Address	Passport ID

Week4: Normalization

Database normalization is a technique for designing relational database tables to minimize duplication of information and, in so doing, to safeguard the database against certain types of logical or structural problems, namely data anomalies. For example, when multiple instances of a given piece of information occur in a table, the possibility exists that these instances will not be kept consistent when the data within the table is updated, leading to a loss of data integrity. A table that is sufficiently normalized is less vulnerable to problems of this kind, because its structure reflects the basic assumptions for when multiple instances of the same information should be represented by a single instance only.

Week5: Installation of MySQL and practicing DDL commands

Installation of MySql. In this week you will learn Creating databases, How to create tables, altering the database, dropping tables and databases If not required. You will also try truncate, rename commands etc.

Example for creation of a table:

```
CREATE TABLE Passenger (
Passport id INTEGER PRIMARY KEY,
Name CHAR (50) NULL,
Age Integer,
Sex Char
);
```

Note: Detailed creation of tables is given at the end.

Week6: Practicing DML commands

DML commands are used to for managing data within schema objects. Some examples:

- SELECT retrieve data from the a database
- INSERT insert data into a table
- UPDATE updates existing data within a table
- DELETE deletes all records from a table, the space for the records remain

Inserting values into Bus table:

```
Insert into Bus values (1234,'hyderabad', 'tirupathi');
Insert into Bus values (2345,'hyderabd','Banglore');
Inserting values into Bus table:
Insert into Passenger values (1, 45,'ramesh', 45,'M','abc123');
Insert into Passenger values (2, 78,'geetha', 36,'F','abc124');
Few more Examples of DML commands:
Select * from Bus; (selects all the attributes and display)
UPDATE BUS SET Bus No = 1 WHERE BUS NO=2;
```

Querying Week7:

In this week you are going to practice queries (along with sub queries) using ANY, ALL, IN, Exists, NOT EXISTS, UNION, INTERSECT, Constraints etc.

Practice the following Queries:

- 1. Display unique PNR No. of all passengers.
- 2. Display all the names of male passengers.
- 3. Display the ticket numbers and names of all the passengers.
- 4. Display the source and destination having journey time more than 10 hours.
- 5. Find the ticket numbers of the passengers whose name start with 'A' and ends with 'H'.
- 6. Find the names of passengers whose age is between 30 and 45.
- 7. Display all the passengers names beginning with 'A'
- 8. Display the sorted list of passengers names
- 9. Display the Bus numbers that travel on Sunday and Wednesday
- 10. Display the details of passengers who are traveling either in AC or NON_AC(Using only IN operator)

Week8 and week9: Querying (continued...)

You are going to practice queries using Aggregate functions (COUNT, SUM, AVG, and MAX and MIN), GROUP BY, HAVING and Creation and dropping of Views.

• Write a Query to display the Information present in the Passenger and cancellation tables.

Hint: Use UNION Operator.

- Write a Query to display different travelling options available in British Airways.
- Display the number of days in a week on which the 9W01 bus is available.
- Find number of tickets booked for each PNR_no using GROUP BY CLAUSE.

Hint: Use GROUP BY on PNR_No.

- Find the distinct PNR numbers that are present.
- Find the number of tickets booked in each class where the number of seats is greater than 1.

Hint: Use GROUP BY, WHERE and HAVING CLAUSES.

- Find the total number of cancelled seats.
- Write a Query to count the number of tickets for the buses, which travelled after the date '14/3/2009'.

Hint: Use HAVING CLAUSES.

Week10: Triggers

In this week you are going to work on Triggers. Creation of insert trigger, delete trigger, update trigger. Practice triggers using the above database.

```
Eg: CREATE TRIGGER updcheck BEFORE UPDATE ON passenger
```

```
FOR EACH ROW
BEGIN
IF NEW.TickentNO > 60 THEN
SET New.Tickent no = Ticket no;
ELSE
SET New.Ticketno = 0;
END IF;
END:
```

Week11: Procedures

In this session you are going to learn Creation of stored procedure, Execution of procedure and modification of procedure. Practice procedures using the above database.

```
Eg: CREATE PROCEDURE myProc()
```

```
BEGIN
SELECT COUNT(Tickets) FROM Ticket WHERE age>=40;
END;
```

Week12: Cursors

In this week you need to do the following: Declare a cursor that defines a result set. Open the cursor to establish the result set. Fetch the data into local variables as needed from the cursor, one row at a time. Close the cursor when done

```
CREATE PROCEDURE myProc(in_customer_id INT)
BEGIN
```

DECLARE v_id INT;

DECLARE v_name VARCHAR(30);

DECLARE c1 CURSOR FOR SELECT stdId,stdFirstname FROM students

WHERE stdId=in_customer_id;

OPEN c1;

FETCH c1 into v_id, v_name;

Close c1;

END;

Tables BUS

Bus No: Varchar: Pk Source : Varchar Destination : Varchar

Passenger

PNR_No : Numeric(9) : PK Ticket_No: Numeric (9) Name: Varchar(15)

Age : int (4)

Sex:Char(10): Male / Female

PPNO: Varchar(15)

Reservation

PNR_No: Numeric(9): FK Journey_date: datetime(8) No_of_seats: int (8) Address: Varchar (50)

Contact_No: Numeric (9) --> Should not be less than 9 and Should not accept any other character other than

Integer

Status: Char (2): Yes / No

Cancellation

PNR_No: Numeric(9): FK Journey_date: datetime(8) No_of_seats: int (8) Address: Varchar (50)

Contact_No: Numeric (9) --> Should not be less than 9 and Should not accept any other character other than

nteger

Status: Char (2): Yes / No

Ticket

Ticket_No: Numeric (9): PK Journey_date : datetime(8)

Age : int (4)

Sex:Char(10): Male / Female

Source : Varchar Destination : Varchar Dep_time : Varchar

TEXT BOOKS:

- 1. Introduction to SQL, Rick F. Vander Lans, Pearson education.
- 2. Oracle PL/SQL, B. Rosenzweig and E. Silvestrova, Pearson education.
- 3. Oracle PL/SQL Programming, Steven Feuerstein, SPD.
- 4. SQL & PL/SQL for Oracle 10g, Black Book, Dr.P.S. Deshpande, Dream Tech.
- 5. Oracle Database 11g PL/SQL Programming, M.Mc Laughlin, TMH.

MALLA REDDY ENGINEERING COLLEGE (Autonomous)

MCA II Year I Semester

L T/P C
- -/3 2

JAVA AND LINUX PROGRAMMING LAB

List of Sample Problems/Experiments

I) JAVA PROGRAMS:

- 1. a) Write a Java program that prints all real solutions to the quadratic equation $ax^2 + bx + c = 0$. Read in a, b, c and use the quadratic formula. If the discriminant b^2 -4ac is negative, display a message stating that there are no real solutions.
 - b) The Fibonacci sequence is defined by the following rule:
 - The fist two values in the sequence are 1 and 1. Every subsequent value is the sum of the two values preceding it. Write a Java program that uses both recursive and non recursive functions to print the nth value in the Fibonacci sequence.
- 2. a) Write a Java program that prompts the user for an integer and then prints out all prime numbers up to that integer.
 - b) Write a Java program to multiply two given matrices.
 - c) Write a Java Program that reads a line of integers, and then displays each integer, and the sum of all the integers (Use StringTokenizer class of java.util)
- 3. Write a Java program to find both the largest and smallest number in a list of integers.
- 4. Write a Java program to illustrate method overloading.
- 5. Write a Java program that implements the Sieve of Eratosthenes to find prime numbers.
- 6. Write a Java program to sort a list of names in ascending order.
- 7. Write a Java program to implement the matrix ADT using a class. The operations supported by this ADT are:
 - a) Reading a matrix. c) Addition of matrices.
 - b) Printing a matrix. d) Subtraction of matrices.
 - e) Multiplication of matrices.
- 8. Write a Java Program to solve Tower's of Hanoi problem.
- 9. Write a Java Program that uses a recursive function to compute ncr.

(Note: n and r values are given.)

- 10. Write a Java program to perform the following operations:
 - a) Concatenation of two strings.
 - b) Comparison of two strings.
- 11. Implement the complex number ADT in Java using a class. The complex ADT is used to represent complex numbers of the form c=a+ib, where a and b are real numbers. The operations supported by this ADT are:
 - a) Reading a complex number. d) Subtraction of complex numbers.
 - b) Writing a complex number. e) Multiplication of complex numbers.
 - c) Addition of Complex numbers.f) Division of complex numbers.
- 12. Write a Java program that makes frequency count of letters in a given text.
- 13. Write a Java program that uses functions to perform the following operations:
 - a) Inserting a sub-string in to the given main string from a given position.
 - b) Deleting n characters from a given position in a given string.
- 14. a) Write a Java program that checks whether a given string is a palindrome or not. Ex: MADAM is a palindrome.
 - **b**) Write a Java program to make frequency count of words in a given text.

- 15. a) Write a Java program that reads a file name from the user, then displays information about whether the file exists, whether the file is readable, whether the file is writable, the type of file and the length of the file in bytes.
 - b) Write a Java program that reads a file and displays the file on the screen, with a line number before each line.
 - c) Write a Java program that displays the number of characters, lines and words in a text file.
 - d) Write a Java program to change a specific character in a file.
 - Note: Filename, number of the byte in the file to be changed and the new character re specified on the command line.
- 16. Write a Java program that:
 - i) Implements stack ADT.
 - ii) Converts infix expression into Postfix form
 - iii) Evaluates the postfix expression.
- 17. a) Develop an applet in Java that displays a simple message.
 - b) Develop an applet in Java that receives an integer in one text field, and computes its factorial value and returns it in another text field, when the button named "Compute" is clicked.
- 18. Write a Java program that works as a simple calculator. Use a grid layout to arrange buttons for the digits and for the +, -,*, % operations. Add a text field to display the result.
- 19. Write a Java program for handling mouse events.
- 20. a) Write a Java program that creates three threads. First thread displays "Good Morning" every one second, the second thread displays "Hello" every two seconds and the third thread displays "Welcome" every three seconds.
 - b) Write a Java program that correctly implements producer consumer problem using the concept of interthread communication.
- 21. Write a Java program that creates a user interface to perform integer divisions. The user enters two numbers in the text fields, Num1 and Num2. The division of Num1 and Num2 is displayed in the Result field when the Divide button is clicked. If Num1 or Num2 were not an integer, the program would throw a Number Format Exception. If Num2 were Zero, the program would throw an Arithmetic Exception Display the exception in a message dialog box.
- 22. Write a Java program that implements a simple client/server application:
 - The client sends data to a server. The server receives the data, uses it to produce a result, and then sends the result back to the client. The client displays the result on the console. For ex: The data sent from the client is the radius of a circle, and the result produced by the server is the area of the circle. (Use java.net)
- 23. a) Write a Java program that simulates a traffic light. The program lets the user select one of three lights: red, yellow, or green. When a radio button is selected, the light is turned on, and only one light can be on at a time No light is on when the program starts.
 - b) Write a Java program that allows the user to draw lines, rectangles and ovals.
- 24. a) Write a Java program to create an abstract class named Shape that contains an empty method named numberOfSides ().Provide three classes named Trapezoid, Triangle and Hexagon such that each one of the classes extends the class Shape. Each one of the classes contains only the method numberOfSides () that shows the number of sides in the given geometrical figures.
 - b) Suppose that a table named Table.txt is stored in a text file. The first line in the file is the header, and the remaining lines correspond to rows in the table. The elements are separated by commas. Write a java program to display the table using Jtable component.
- 25. Write a Java program that illustrates the following
 - a) Creation of simple package. b) Accessing a package.
 - c) Implementing interfaces.
- 26. Write Java programs that illustrates the following
 - a) Handling predefined exceptions
 - b) Handling user defined exceptions

- 27. Write Java programs that use both recursive and non-recursive functions for implementing the following searching methods:
 - a) Linear search b) Binary search
- 28. Write Java programs to implement the List ADT using arrays and linked lists
- 29. Write Java program to implement the Queue ADT using an array.
- 30. Write a Java program for handling Key events.
- 31. Write a Java program that uses both stack and queue to test whether the given string is a palindrome.
- 32. Write Java programs to implement the following using a singly linked list.
 - a) Stack ADT
- b) Queue ADT
- 33. Write Java programs for implementing the following sorting methods:
 - a) Bubble sort d) Quick sort
 - b) Selection sort
 - c) Insertion sort

II) LINUX PROGRAMMING:

Note: Use Bash for Shell scripts.

- 1. Write a shell script that accepts a file name, starting and ending line numbers as arguments and displays all the lines between the given line numbers.
- 2. Write a shell script that deletes all lines containing a specified word in one or more files supplied as arguments to it.
- 3. Write a shell script that displays a list of all the files in the current directory to which the user has read, write and execute permissions.
- 4. Write a shell script that receives any number of file names as arguments checks if every argument supplied is a file or a directory and reports accordingly. Whenever the argument is a file, the number of lines on it is also reported.
- 5. Write a shell script that accepts a list of file names as its arguments, counts and reports the occurrence of each word that is present in the first argument file on other argument files.
- 6. Write a shell script to list all of the directory files in a directory.
- 7. Write a shell script to find factorial of a given integer.
- 8. Write an awk script to count the number of lines in a file that do not contain vowels.
- 9. Write an awk script to find the number of characters, words and lines in a file.
- 10. Write a c program that makes a copy of a file using standard I/O and system calls.
- 11. Implement in C the following Unix commands using System calls
 - A. cat B. ls C. mv
- 12. Write a program that takes one or more file/directory names as command line input and reports the following information on the file.
 - A. File type. B. Number of links.
 - C. Time of last access. D. Read, Write and Execute permissions.
- 13. Write a C program to emulate the Unix ls –l command.
- 14. Write a C program to list for every file in a directory, its inode number and file name.
- 15. Write a C program that demonstrates redirection of standard output to a file.Ex: ls > f1.
- 16. Write a C program to create a child process and allow the parent to display "parent" and the child to display "child" on the screen.
- 17. Write a C program to create a Zombie process.
- 18. Write a C program that illustrates how an orphan is created.
- 19. Write a C program that illustrates how to execute two commands concurrently with a command pipe. Ex:- ls − l | sort
- 20. Write C programs that illustrate communication between two unrelated processes using named pipe.
- 21. Write a C program (sender.c) to create a message queue with read and write permissions to write 3 messages to it with different priority numbers.

22. Write a C program (receiver.c) that receives the messages (from the above message queue as specified in (21)) and displays them.

Note: You may use packages like java.io, java.util, java.net, java.awt etc in solving the above Java problems.

TEXT BOOKS:

- 1. Core Java 2, Vol I, Fundamentals, 7th Edition, C.Horstman, Gary Cornel, PearsonEducation.
- 2. Core Java 2, Vol 2, Fundamentals, 7 Edition, C.Horstman, Gary Cornel, PearsonEducation.
- 3. Introduction to Java programming, Sixth edition, Y.Daniel Liang, Pearson Education
- 4. Data structures and algorithms in Java, 2 Edition, R.Lafore, Pearson Education. n d
- 5. Data Structures using Java, D.S.Malik and P.S. Nair, Cengage Learning.
- 6. Advanced Unix Programming, N.B. Venkateswarulu, BS Publications.
- 7. Unix and Shell programming, B.A.Forouzan and R.F.Gilberg, Cengage Learning.
- 8. Unix and Shell Programming, M.G. Venkatesh Murthy, Pearson Education, 2005.
- 9. Unix Shells by Example, 4th Edition, Elllie Quigley, Pearson Education.
- 10. Sed and Awk, O.Dougherty&A.Robbins,2 nd edition,SPD.
- 11. Java Programming, J. Wigglesworth and P. McMillan, Cengage Learning.

MALLA REDDY ENGINEERING COLLEGE (Autonomous)

MCA II Year II Semester

L T/P C
4 -/- 3

DATA WAREHOUSING AND DATA MINING

UNIT I

Introduction: Fundamentals of data mining, Data Mining Functionalities, Classification of Data Mining systems, Data Mining Task Primitives, Integration of a Data Mining System with a Database or a Data Warehouse System, Major issues in Data Mining.

Data Preprocessing: Need for Preprocessing the Data, Data Cleaning, Data Integration and Transformation, Data Reduction, Discretization and Concept Hierarchy Generation.

UNIT II

Data Warehouse and OLAP Technology for Data Mining: Data Warehouse, Multidimensional Data Model, Data Warehouse Architecture, Data Warehouse Implementation, Further Development of Data Cube Technology, From Data Warehousing to Data Mining

Data Cube Computation and Data Generalization: Efficient Methods for Data Cube Computation, Further Development of Data Cube and OLAP Technology, Attribute-Oriented Induction.

UNIT III

Mining Frequent Patterns, Associations and Correlations: Basic Concepts, Efficient and Scalable Frequent Itemset Mining Methods, Mining various kinds of Association Rules, From Association Mining to Correlation Analysis, Constraint-Based Association Mining - Classification and Prediction: Issues Regarding Classification and Prediction, Classification by Decision Tree Induction, Bayesian Classification, Rule-Based Classification, Classification by Backpropagation, Support Vector Machines,

Associative Classification, Lazy Learners, Other Classification Methods, Prediction, Accuracy and Error measures, Evaluating the accuracy of a Classifier or a Predictor, Ensemble Methods

UNIT IV

Cluster Analysis Introduction: Types of Data in Cluster Analysis, A Categorization of Major Clustering Methods, Partitioning Methods, Hierarchical Methods, Density-Based Methods, Grid-Based Methods, Model-Based Clustering Methods, Clustering High-Dimensional Data, Constraint-Based Cluster Analysis, Outlier Analysis - Mining Streams, Time Series and Sequence Data: Mining Data Streams, Mining Time-Series Data, Mining Sequence Patterns in Transactional Databases, Mining Sequence Patterns in Biological Data, Graph Mining, Social Network Analysis and Multi-relational Data Mining

UNIT V

Mining Object, Spatial, Multimedia, Text and Web Data: Multidimensional Analysis and Descriptive Mining of Complex Data Objects, Spatial Data Mining, Multimedia Data Mining, Text Mining, Mining the World Wide Web.-Applications and Trends in Data Mining: Data Mining Applications, Data Mining System Products and Research Prototypes, Additional Themes on Data Mining and Social Impacts of Data Mining.

TEXT BOOKS:

- 1. Data Mining Concepts and Techniques Jiawei Han & Micheline Kamber, Morgan Kaufmann Publishers, 2nd Edition, 2006.
- 2. Introduction to Data Mining Pang-Ning Tan, Michael Steinbach and Vipin Kumar, Pearson education.

- 1. Data Warehousing in the Real World Sam Aanhory & Dennis Murray Pearson Edn Asia.
- 2. Insight into Data Mining, K.P. Soman, S. Diwakar, V. Ajay, PHI, 2008.
- 3. Data Warehousing Fundamentals Paulraj Ponnaiah Wiley student Edition
- 4. The Data Warehouse Life cycle Tool kit Ralph Kimball Wiley student edition
- 5. Building the Data Warehouse By William H Inmon, John Wiley & Sons Inc, 2005.
- 6. Data Mining Introductory and advanced topics -Margaret H Dunham, Pearson education
- 7. Data Mining Techniques Arun K Pujari,2nd edition, Universities Press.
- 8. Data Mining, V. Pudi and P. Radha Krishna, Oxford University Press.
- 9. Data Mining: Methods and Techniques, A.B.M Shawkat Ali and S.A. Wasimi, Cengage Learning.
- 10.Data Warehouse 2.0, The Architecture for the next generation of Data Warehousing, W.H.Inmon, D.Strauss, G.Neushloss, Elsevier, Distributed by SPD.

MALLA REDDY ENGINEERING COLLEGE (Autonomous)

MCA II Year II Semester

L T/P C
4 -/- 3

WEB TECHNOLOGIES

UNIT-I:

HTML Common tags - List, Tables, images, forms, Frames; Cascad ing Style sheets; Introduction to Java Scripts, Objects in Java Script, Dynamic HTML with Java Script

XML: Document type definition, XML Sche mas, Document Object model, Presenting XML, Using XML Processors: DOM and SAX

UNIT-II:

Java Beans: Introduction to Java Beans, Advantages of Java Beans, BDKIntrospection, Using Bound properties, Bean Info Interface, Constrained propertiesPersistence, Customizes, Java Beans API, Introduction to EJB's

UNIT-III:

Web Servers and Servlets: Tomcat web server, Introduction to Servelets: Lifecycle of a Serverlet, JSDK, The Servelet API, The javax.servelet Package, Reading Servelet parameters, Reading Initialization parameters. The javax.servelet HTTP package, Handling Http Request & Responses, Using Cookies-Session Tracking, Security Issues,

Introduction to JSP: The Problem with Servel et. The Anatomy of a JSP Page, JSP Processing. JSP Application Design with MVC Setting Up and JSP Environment: Installing the Java Software Development Kit, Tomcat Server & Testing Tomcat

UNIT-IV:

JSP Application Development: Generating Dynamic Content, Using Scripting Elements Implicit JSP Objects, Condi tional Processi ng – Displaying Values Using an Expression to Set an Attribute, Declaring Variables and Methods Error Handling and Debugging Sharing Data B etwee n JSP pages, Requests, and Users Passing Control and Date between Pages – Sharing Session and Application Data – Memory Usage Considerations

UNIT V

Database Access: Database Programming using JDBC, Studying Javax.sql.* package, Accessing a Database from a JSP Page, Application – Specific Database Actions, Deploying JAVA Beans in a JSP Page, Introduction to struts framework..

TEXT BOOKS:

- 1. Web Programming, building internet applications, Chris Bates 2nd edition, WILEY Dreamtech (UNITs 1.2.3)
- 2. The complete Reference Java Seventh Edition by Herbert Schildt. TMH.
- 3. Java Server Pages Hans Bergsten, SPD O'Reilly (UNITs 5,6,7,8)

- 1. Programming world wide web-Sebesta, Pearson
- 2. Core SERVLETS ANDJAVASERVER PAGES VOLUME 1: CORE TECHNOLOGIES By Marty Hall and Larry Brown Pearson
- 3. Internet and World Wide Web How to program by Dietel and Nieto PHI/Pearson Education Asia.
- 4. Jakarta Struts Cookbook, Bill Siggelkow, S P D O'Reill y for chap 8.
- 5. Murach's beginning JAVA JDK 5, Murach, SPD
- 6. An Introduction to web Design and Programming -Wang-Thomson
- 7. Web Applications Technologies Concepts-Knuckles, John Wiley
- 8. Java Script, D. Flanagan, O'Reilly, SPD.
- 9. Struts 2,Black Book, 2nd Edition,deamtech Press.
- 10. Web Warrior Guide to Web Programmming- Bai/Ekedaw-Cengage Learning.
- 11. Beginning Web Programming-Jon Duckett, WROX.
- 12. Java Server Pages, Pekowsky, Pearson.

MALLA REDDY ENGINEERING COLLEGE (Autonomous)

MCA II Year II Semester

L T/P C
4 -/- 3

INFORMATION SECURITY

UNIT I

Security Goals, Security Attacks (Interruption, Interception, Modification and Fabrication), Security Services (Confidentiality, Authentication, Integrity, Non-repudiation, access Control and Availability) and Mechanisms, A model for Internetwork security, Internet Standards and RFCs Conventional Encryption Principles & Algorithms(DES, AES, RC4), Block Cipher Modes of Operation, Location of Encryption Devices, Key Distribution.

UNIT II

Public key cryptography principles, public key cryptography algorithms(RSA, RABIN, ELGAMAL, Diffie-Hellman, ECC), Key Distribution. Approaches of Message Authentication, Secure Hash Functions(SHA-512, WHIRLPOOL) and HMAC Digital Signatures: Comparison, Process- Need for Keys, Signing the Digest, Services, Attacks on Digital Signatures, Kerberos, X.509 Directory Authentication Service

UNIT III

Email Security: Pretty Good Privacy (PGP) and S/MIME.IP Security Overview, IP Security Architecture, Authentication Header, Encapsulating Security Payload, Combining Security Associations and Key Management

UNIT IV

Web Security Requirements, Secure Socket Layer (SSL) and Transport Layer Security (TLS), Secure Electronic Transaction (SET).Basic concepts of SNMP, SNMPv1 Community facility and SNMPv3.

UNIT V

Intruders, Viruses and related threats, Virus Counter measures. Firewall Design principles, Trusted Systems, Intrusion Detection Systems

TEXT BOOKS:

- 1. Network Security Essentials (Applications and Standards) by William Stallings Pearson Education, 2008.
- 2. Cryptography & Network Security by Behrouz A. Forouzan, TMH 2007.
- 3. Cryptography and Network Security by William Stallings, Fourth Edition, Pearson Education 2007.

- 1. Information Security by Mark Stamp, Wiley INDIA, 2006.
- 2. Fundamentals of Computer Security, Springer.
- 3. Network Security: The complete reference, Robert Bragg, Mark Rhodes, TMH
- 4. Computer Security Basics by Rick Lehtinen, Deborah Russell & G.T.Gangemi Sr., SPD O'REILLY 2006.
- 5. Modern Cryptography by Wenbo Mao, Pearson Education 2007.
- 6. Principles of Information Security, Whitman, Thomson.
- 7. Information Systems Security, Godbole, Wiley Student Edition.
- 8. Cryptography and Information Security, V.K.Pachghare, PHI.
- 9. Network Security and Cryptography, B. Menezes, Cengage Learning.

2011-12 MR11PB50

MALLA REDDY ENGINEERING COLLEGE (Autonomous)

MCA II Year II Semester

L T/P C
4 -/- 3

MANAGEMENT INFORMATION SYSTEMS (ELECTIVE-I)

UNIT I

The meaning and role of MIS: What is MIS?, Decision support systems, systems approach, the systems view of business, MIS organization within the company, Managers view of Information systems, Contemporary Approaches to Information Systems, How Information Systems Impact Organizations and Business Firms.

UNIT II

Conceptual system design: Define the problems, set system objectives, establish system constraints, determine information needs, determine information sources, develop alternative conceptual designs and select one, document the system concept, prepare the conceptual design report. Organizing data and information: Datawarehouses, Datamart and datamining

UNIT III

Detailed system design: Inform and involve the organization, aim of detailed design, project management of MIS detailed design, identify dominant and trade off criteria, define the subsystems, sketch the detailed operating subsystems and information flows, determine the degree of automation of each operation, inform and involve the organization again, inputs, outputs, and processing, early system testing, software, hardware and tools, propose an organization to operate the system, document the detailed design, revisit the manager-user.

UNIT IV

Implementation, evaluation and maintenance of the MIS: Plan the implementation, acquire floor space and plan space layouts, organize for implementation, develop procedures for implementation, train the operating personnel, computer related acquisitions, develop forms for data collection and information dissemination, develop the files, test the system, cutover, document the system, evaluate the MIS, control and maintain the system.

UNIT V

Pitfalls in MIS development: Fundamental weaknesses, soft spots, in planning, design problems, implementation: the TAR PIT. Introduction to E-Commerce and E-commerce challenges, An overview of ERP, Applications of information systems to business. Security and ethical issues of information systems.

TEXT BOOKS:

- 1. Information systems for modern management, 3rd Edition by R.G Murdick, J.E Ross and J. R clagget, PHI-1994.
- 2, Management Information Systems, Managing the Digitial Firm Edition by Kenneth C.Laudon, Jane P. Laudon, Pearson Education, 10th Edition.

- 1. Management information Systems, 4th edition by Robert Schultheis, Mary Sumner, PHI- Seventeenth Reprint 2007.
- 2 Principles of Information systems, Sixth edition by Ralph M.Stair, George W.Reynolds, Cengage learning.
- 3 Management Information Systems, J.A.O'brien, G.M.Marakas, R.Behl, 9th Edition, TMH.
- 4 Management Information Systems, Effy Oz, Cengage Learning.
- 5 Managing and Using Information Systems, K.E. Pearlson, C.S. Saunders, Wiley India.
- 6 Management information Systems, M. Jaiswal & M. Mital, Oxford Univ. Press.

MALLA REDDY ENGINEERING COLLEGE (Autonomous)

MCA II Year II Semester

L T/P C
4 -/- 3

SCRIPTING LANGUAGES (ELECTIVE-I)

UNIT I

Introduction to PERL and Scripting

Scripts and Programs, Origin of Scripting, Scripting Today, Characteristics of Scripting Languages, Web Scripting, and the universe of Scripting Languages. PERL- Names and Values, Variables, Scalar Expressions, Control Structures, arrays, list, hashes, strings, pattern and regular expressions, subroutines, advance perl - finer points of looping, pack and unpack, filesystem, eval, datastructures, packages, modules, objects, interfacing to the operating system, Creating Internet ware applications, Dirty Hands Internet Programming, security Issues.

UNIT II

PHP Basics

PHP Basics- Features, Embedding PHP Code in your Web pages, Outputting the data tothe browser, Datatypes, Variables, Constants, expressions, string interpolation, control structures. Function, Creating a Function, Function Libraries, Arrays, strings and Regular Expressions.

UNIT III

Advanced PHP Programming

PHP and Web Forms, Files, PHP Authentication and Methodolgies -Hard Coded, File Based, Database Based, IP Based, Login Administration, Uploading Files with PHP, Sending Email using PHP, PHP Encryption Functions, the Mcrypt package, Building Web sites for the World – Translating Websites- Updating Web sites Scripts, Creating the Localization Repository, Translating Files, text, Generate Binary Files, Set the desired language within your scripts, Localizing Dates, Numbers and Times.

UNIT IV

TCL - Tk

TCL Structure, syntax, Variables and Data in TCL, Control Flow, Data Structures, input/output, procedures, strings, patterns, files, Advance TCL- eval, source, exec and uplevel commands, Name spaces, trapping errors, event driven programs, making applications internet aware, Nuts and Bolts Internet Programming, Security Issues, C Interface. Tk-Visual Tool Kits, Fundamental Concepts of Tk, Tk by example, Events and Binding, Perl-Tk.

UNIT V

Python

Introduction to Python langauge, Python-syntax, statements, functions, Built-in-functions and Methods, Modules in Python, Exception Handling, Integrated Web Applications in Python – Building Small, Efficient Python Web Systems, Web Application Framework.

TEXT BOOKS:

- 1. The World of Scripting Languages , David Barron, Wiley India.
- 2. Python Web Programming, Steve Holden and David Beazley, New Riders Publications.
- 3. Beginning PHP and MySQL, 3rd Edition, Jason Gilmore, Apress Publications (Dream tech.).

- 1. Open Source Web Development with LAMP using Linux ,Apache, MySQL, Perl and PHP, J. Lee and B. Ware (Addison Wesley) Pearson Education.
- 2. Programming Python, M. Lutz, SPD.
- 3. PHP 6 Fast and Easy Web Development , Julie Meloni and Matt Telles, Cengage Learning Publications.
- 4. PHP 5.1,I.Bayross and S.S hah, The X Team, SPD.
- 5. Core Python Programming, Chun, Pearson Education.
- 6. Guide to Programming with Python ,M. Dawson, Cengage Learning.
- 7. Perl by Example, E. Quigley, Pearson Education.
- 8. Programming Perl, Larry Wall, T. Christiansen and J. Orwant, O'Reilly, SPD.
- 9.Tcl and the Tk Tool kit, Ousterhout, Pearson Education.
- 10.PHP and MySQL by Example, E.Quigley, Prentice Hall(Pearson).
- 11.Perl Power, J.P. Flynt, Cengage Learning.
- 12.PHP Programming solutions, V.Vaswani, TMH.

MALLA REDDY ENGINEERING COLLEGE (Autonomous)

MCA II Year II Semester

L T/P C
4 -/- 3

COMPUTER GRAPHICS (ELECTIVE-I)

UNIT I

Introduction, Application areas of Computer Graphics, overview of graphics systems, video-display devices, raster-scan systems, random scan systems, graphics monitors and work stations and input devices

Output primitives: Points and lines, line drawing algorithms, mid-point circle and ellipse algorithms. Filled area primitives: Scan line polygon fill algorithm, boundary-fill and flood-fill algorithms.

UNIT II

- 2-D Geometrical transforms: Translation, scaling, rotation, reflection and shear transformations, matrix representations and homogeneous coordinates, composite transforms, transformations between coordinate systems.
- 2-D Viewing: The viewing pipeline, viewing coordinate reference frame, window to view-port coordinate transformation, viewing functions, Cohen-Sutherland and Cyrus-beck line clipping algorithms, Sutherland Hodgeman polygon clipping algorithm.

UNIT III

- 3-D Object representation: Polygon surfaces, quadric surfaces, spline representation, Hermite curve, Bezier curve and B-spline curves, Bezier and B-spline surfaces. Basic illumination models, polygon rendering methods.
- 3-D Geometric transformations: Translation, rotation, scaling, reflection and shear transformations, composite transformations, 3-D viewing: Viewing pipeline, viewing coordinates, view volume and general projection transforms and clipping.

UNIT IV

Visible surface detection methods: Classification, back-face detection, depth-buffer, scan-line, depth sorting, BSP-tree methods, area sub-division and octree methods

UNIT V

Computer animation: Design of animation sequence, general computer animation functions, raster animation, computer animation languages, key frame systems, motion specifications

TEXT BOOKS:

- 1. "Computer Graphics C version", Donald Hearn and M. Pauline Baker, Pearson education.
- 2. "Computer Graphics Principles & practice", second edition in C, Foley, VanDam, Feiner and Hughes, Pearson Education.

- 1."Computer Graphics Second edition", Zhigand xiang, Roy Plastock, Schaum's outlines, Tata Mc Graw hill edition.
- 2. "Procedural elements for Computer Graphics", David F Rogers, Tata Mc Graw hill, 2nd edition.
- 3. "Principles of Interactive Computer Graphics", Neuman and Sproul, TMH.
- 4. "Principles of Computer Graphics", Shalini, Govil-Pai, Springer.
- 5. "Computer Graphics", Steven Harrington, TMH
- 6. Computer Graphics, F.S.Hill,S.M. Kelley, PHI.
- 7. Computer Graphics, P. Shirley, Steve Marschner & Others, Cengage Learning.
- 8. Computer Graphics & Animation, M.C. Trivedi , Jaico Publishing House.
- 9. An Integrated Introduction to Computer Graphics and Geometric Modelling, R. Goldman, CRC Press, Taylor & Francis Group.
- 10. Computer Graphics, Rajesh K.Maurya, Wiley India.

MALLA REDDY ENGINEERING COLLEGE (Autonomous)

MCA II Year II Semester

L T/P C
4 -/- 3

E-COMMERCE (ELECTIVE-I)

UNIT - I

Electronic Commerce-Frame work, anatomy of E-Commerce applications, E-Commerce Consumer applications, E-Commerce organization applications. Consumer Oriented Electronic commerce - Mercantile Process models.

UNIT-II

Electronic payment systems - Digital Token-Based, Smart Cards, Credit Cards, Risks in Electronic Payment systems.

Inter Organizational Commerce - EDI, EDI Implementation, Value added networks.

UNIT - III

Intra Organizational Commerce - work Flow, Automation Customization and internal Commerce, Supply chain Management.

Corporate Digital Library - Document Library, digital Document types, corporate Data Warehouses.

UNIT- IV

Advertising and Marketing - Information based marketing, Advertising on Internet, on-line marketing process, market research. Consumer Search and Resource Discovery - Information search and Retrieval, Commerce Catalogues, Information Filtering.

UNIT - V

Multimedia - key multimedia concepts, Digital Video and electronic Commerce, Desktop video processings, Desktop video conferencing.

TEXT BOOK:

1. Frontiers of electronic commerce – Kalakata, Whinston, Pearson.

- 1. E-Commerce fundamentals and applications Hendry Chan, Raymond Lee, Tharam Dillon, Ellizabeth Chang, John Wiley.
- 2. E-Commerce, S.Jaiswal Galgotia.
- 3. E-Commerce, Efrain Turbon, Jae Lee, David King, H.Michael Chang.
- 4. Electronic Commerce Gary P.Schneider Cengage Learning..
- 5. E-Commerce Business, Technology, Society, Kenneth C.Taudon, Carol Guyerico Traver.
- 6. Electronic Commerce, B.Bhaskar, 3rd edition, TMH.

MALLA REDDY ENGINEERING COLLEGE (Autonomous)

MCA II Year II Semester L T/P C

4 -/-

DISTRIBUTED SYSTEMS (ELECTIVE-II)

UNIT I

Characterization of Distributed Systems. Design Issues, User Requirement, Network Technologies and Protocols, IPC, Client-Server Communication, Group Communication, IPC

in UNIX - Remote Procedure Calling, Design issues, Implementation, Asynchronous RPC

UNIT II

Distributed OS, Its kernel, Processes and Threads, Naming and Protection, Communication and Invocation, Virtual Memory, File Service components, Design issues, Interfaces, implementation techniques, SUN network file systems

UNIT III

SNS – a name service model, its design issues, Synchronizing physical clocks, Logical time and logical clocks, Distributed coordination. Replication and its architectural model, Consistency and request ordering, Conversation between a client and a server, Transactions, Nested Transactions - Concurrency control, Locks, Optimistic concurrency control, Timestamp ordering, Comparison of methods for concurrency control.

UNIT IV

Distributed Transactions and Nested Transactions, Atomic commit protocols, Concurrency control in distributed transactions, distributed Deadlocks, Transactions with replicated data, Transaction recovery, Fault tolerance, Hierarchical and group masking of faults - Cryptography, Authentication and key distribution, Logics of Authentication, Digital signatures.

UNIT V

Distributed shared memory, Design and Implementation issues, Sequential consistency and ivy, Release consistency and Munin, Overview of Distributed Operating systems Mach, Chorus.

TEXT BOOKS:

1. Distributed Systems Concepts and Design, G Coulouris, J Dollimore and T Kindberg, Third Edition, Pearson Education.

REFERENCES:

- 1. Distributed Operating Systems, Pradeep K. Sinha, PHI.
- 2. Advanced Concepts in Operating Systems, M Singhal, N G Shivarathri, Tata McGraw-Hill Edition.
- 3. Distributed Systems, S. Ghosh, Chapman & Hall/CRC, Taylor & Francis Group, 2010.
- 4. Distributed Systems Principles and Paradigms, A.S. Tanenbaum and M.V. Steen, Pearson Education.
- 5. Distributed Algorithms, N.A. Lynch, Elsevier.

MALLA REDDY ENGINEERING COLLEGE (Autonomous)

MCA II Year II Semester

L T/P C
4 -/- 3

SOFTWARE PROJECT MANAGEMENT (ELECTIVE-II)

UNIT I

Conventional Software Management: The waterfall model, conventional software Management performance. Evolution of Software Economics: Software Economics, pragmatic software cost estimation.

UNIT II

Improving Software Economics: Reducing Software product size, improving software processes, improving team effectiveness, improving automation, Achieving required quality, peer inspections.

The old way and the new: The principles of conventional software engineering, principles of modern software management, transitioning to an iterative process.

UNIT III

Life cycle phases: Engineering and production stages, inception, Elaboration, construction, transition phases. Artifacts of the process: The artifact sets, Management artifacts, Engineering artifacts, programmatic artifacts. Model based software architectures: A Management perspective and technical perspective.

UNIT IV

Work Flows of the process: Software process workflows, Inter trans workflows. Checkpoints of the Process: Major Mile Stones, Minor Milestones, Periodic status assessments. Iterative Process Planning: Work breakdown structures, planning guidelines, cost and schedule estimating, Interaction planning process, Pragmatic planning. Project Organizations and Responsibilities: Line-of-Business Organizations, Project Organizations, evolution of Organizations.

Process Automation: Automation Building Blocks, The Project Environment.

UNIT V

Project Control and Process instrumentation: The server care Metrics, Management indicators, quality indicators, life cycle expectations pragmatic Software Metrics, Metrics automation. Tailoring the Process: Process discriminants, Example.

Future Software Project Management : Modern Project Profiles Next generation Software economics, modern Process transitions.

Case Study: The Command Center Processing and Display System-Replacement(CCPDS-R)

TEXT BOOKS:

- 1. Software Project Management, Walker Royce, Pearson Education, 1998
- 2. Software Project Management, Bob Hughes & Mike Cotterell, fourth edition, Tata Mc-Graw Hill, 2006

- 1. Applied Software Project Management, Andrew Stellman & Jennifer Greene, O'Reilly, 2006
- 2. Head First PMP, Jennifer Greene & Andrew Stellman, O'Reilly, 2007
- 3. Software Engineering Project Managent, Richard H. Thayer & Edward Yourdon, second edition, Wiley India, 2004.
- 4. Agile Project Management, Jim Highsmith, Pearson education, 2004
- 5. The art of Project management, Scott Berkun, O'Reilly, 2005.
- 6. Software Project Management in Practice, Pankaj Jalote, Pearson Education, 2002.

MALLA REDDY ENGINEERING COLLEGE (Autonomous)

MCA II Year II Semester L T/P C

4 -/-

SOFT COMPUTING (ELECTIVE-II)

UNIT I

AI Problems and Search: AI problems, Techniques, Problem Spaces and Search, Heuristic Search Techniques-Generate and Test, Hill Climbing, Best First Search Problem reduction, Constraint Satisfaction and Means End Analysis. Approaches to Knowledge Representation- Using Predicate Logic and Rules.

UNIT II

Artificial Neural Networks: Introduction, Basic models of ANN, important terminologies, Supervised Learning Networks, Perceptron Networks, Adaptive Linear Neuron, Back propagation Network. Associative Memory Networks. Training Algorithms for pattern association, BAM and Hopfield Networks.

UNIT III

Unsupervised Learning Network- Introduction, Fixed Weight Competitivity Nets, Maxnet, Hamming Network, Kohonen Self-Organizing Feature Maps, Learning Vector Quantization, Counter Propagation Networks, Adaptive Resonance Theory Networks. Special Networks-Introduction to various networks.

UNIT IV

Introduction to Classical Sets (crisp Sets)and Fuzzy Sets- operations and Fuzzy sets. Classical Relations - and Fuzzy Relations- Cardinality, Operations, Properties and composition. Tolerance and equivalence relations. Membership functions- Features, Fuzzification, membership value assignments, Defuzzification.

UNIT V

Fuzzy Arithmetic and Fuzzy Measures, Fuzzy Rule Base and Approximate Reasoning Fuzzy Decision making, Fuzzy Logic Control Systems. Genetic Algorithm- Introduction and basic operators and terminology. Applications: Optimization of TSP, Internet Search Technique

TEXT BOOKS:

- 1 Principles of Soft Computing- S N Sivanandam, S N Deepa, Wiley India, 2007
- 2 Soft Computing and Intelligent System Design -Fakhreddine O Karray, Clarence D Silva, Pearson Edition, 2004.

- 1. Artificial Intelligence and SoftComputing- Behavioural and Cognitive Modelling of the Human Brain-Amit Konar, CRC press, Taylor and Francis Group.
- 2. Artificial Intelligence Elaine Rich and Kevin Kn ight, TMH, 1991, rp2008.
- 3. Artificial In telligence Patric Henry Winston Third Edition, Pearson Education.
- 4. A first course in Fuzzy Logic-Hung T Nguyen and Elbert A Walker, CRC. Press Taylor and Francis Group.

MALLA REDDY ENGINEERING COLLEGE (Autonomous)

MCA II Year II Semester L T/P C

4 -/-

COMPILER DESIGN (ELECTIVE-II)

UNIT I

Formal Language and Regular Expressions: Languages, Definition Languages regular expressions, Finite Automata - DFA, NFA. Conversion of regular expression to NFA, NFA to DFA. Applications of Finite Automata to Compiler Construction-lexical analysis, Construction of lexical analysis using LEX tool. Phases of Compilation and a simple One-Pass Compiler.

UNIT II

Context Free grammars and parsing: Context free grammars, derivation, parse trees, ambiguity, Application CFG in compilation-Preprocessing steps in Parsing, LL(1) parsing. Bottom up parsing handle pruning LR Grammar Parsing, LALR parsing, parsing ambiguous grammars, YACC programming specification.

UNIT III

Semantics: Syntax directed translation, S-attributed and L-attributed grammars, Intermediate code - abstract syntax tree, translation of simple statements and control flow statements. Context Sensitive features - Chomsky hierarchy of languages and recognizers. Type checking, type conversions, equivalence of type expressions, overloading of functions and operations.

UNIT IV

Run time storage: Storage organization, storage allocation strategies scope access to now local names, parameters, language facilities for dynamics storage allocation .Code optimization: Principal sources of optimization, optimization of basic blocks, peephole optimization

Global optimizations-flow graphs, Data flow analysis of flow graphs. Code generation: Machine dependent code generation, object code forms, generic code generation algorithm, Register allocation and assignment. Using DAG representation of Blocks.

TEXT BOOKS:

- 1. Compilers Principles, Techniques and Tools Aho, Ullman, Ravisethi, Pearson Education.
- 2. Introduction to Automata Theory, Languages and Computation Hopcroft, Rajeev Motwani and Ullman, 3 Edition, Pearson Education. rd

- 1. Introduction to Theory of computation. Sipser, 2nd Edition, Thomson.
- 2. Introduction to Formal Languages and Automata Theory and Computation Kamala Krithivasan and Rama R, Pearson.
- 3. Modern Compiler Construction in C, Andrew W.Appel Cambridge University Press.
- 4. Compiler Construction, Louden, Thomson, 1997.

MALLA REDDY ENGINEERING COLLEGE (Autonomous)

MCA II Year II Semester

L T/P C
- -/- 2

WEB TECHNOLOGIES LAB

Objective:

To create a fully functional website with mvc architecture. To Develop an online Book store sing we can sell books (Ex. amazon .com).

Hardware and Software required:

- 1. A working computer system with either Windows or Linux
- 2. A web browser either IE or firefox
- 3. Tomcat web server and Apache web server
- 4. XML editor like Altova Xml-spy [www.Altova.com/XMLSpy free] , Stylusstudio etc.,
- 5. A database either Mysql or Oracle
- 6. JVM(Java virtual machine) must be installed on your system
- 7. BDK(Bean development kit) must be also be installed

Week-1:

Design the following static web pages required for an online book store web site.

1) **HOME PAGE:**

The static home page must contain three **frames**.

Top frame: Logo and the college name and links to Home page, Login page, Registration page,

Catalogue page and Cart page (the description of these pages will be given below).

Left frame: At least four links for navigation, which will display the catalogue of respective links.

For e.g.: When you click the link "CSE" the catalogue for CSE Books should be displayed in the Right frame.

Right frame: The pages to the links in the left frame must be loaded here. Initially this page contains description of the web site.

description of the	Web Site Name			
web site. Logo				
Home	Login	Registration	Catalogue	Cart
CSE	Description of the Wel	b Site		
ECE				
EEE				
CIVIL				

Fig 1.1

2) LOGIN PAGE:

Logo	Web Site Name					
Home	Login	Registration	Catalogue	Cart		
CSE ECE EEE	Login : Password:					
CIVIL	Submit	Reset				

This page looks like below:

3) CATOLOGUE PAGE:

The catalogue page should contain the details of all the books available in the web site in a table.

The details should contain the following:

- 5. Snap shot of Cover Page.
- 6. Author Name.
- 7. Publisher.
- 8. Price.
- 9. Add to cart button.

Logo	Web Site Name			
Home	Login	Registration	Catalogue	Cart
		Book: XML Bible		Add to cart
CSE	10000	Author: Winston	\$ 40.5	
	XML	Publication : Wiely		Add to cart
ECE	Artificial Intelligence A Medium Approach	Book : AI Author:	\$ 63	Aud to cart
		S.Rushel Publication:		
EEE	Ottomer Research or Ferrica Naturalia	Pronceton Hall		
	例释Java2 企业版(J2EE)程序设计	Book: Java 2 Author:	\$ 35.5	Add to cart
CIVIL	Watson Publication:			
	CHINA-PUB.COM	BPB Publication		
	Book: HTML in 24			Add to cart
	EDSE JANE	Hours Author:		
	(III)	Sam Peter Publication:		
	HTML 4	SAM		
	1 20 mm			

Note: Week 2 contains the remaining pages and their description.

Week-2:

4) CART PAGE:

The cart page contains the details about the books which are added to the cart.

The cart page should look like this:

Logo	Web Site Name				
Home	Login	Registration	(Catalogue	Cart
CSE ECE	Book name	Price	Quantity	y Amount	
EEE CIVIL	Java 2 XML bible	\$35.5 \$40.5	2	\$70 \$40.5	
CIVIL	TANIL GIOLE	Ψ+0.3	Total amou		

5) REGISTRATION PAGE:

Create a "registration form "with the following fields

- 1) Name (Text field)
- 2) Password (password field)
- 3) E-mail id (text field)
- 4) Phone number (text field)
- 5) Sex (radio button)
- 6) Date of birth (3 select boxes)
- 7) Languages known (check boxes English, Telugu, Hindi, Tamil)
- 8) Address (text area)

WEEK 3:

VALIDATION:

Write JavaScript to validate the following fields of the above registration page.

- 1. Name (Name should contains alphabets and the length should not be less than 6 characters).
- 2. Password (Password should not be less than 6 characters length).
- 3. E-mail id (should not contain any invalid and must follow the standard pattern name@domain.com)
- 4. Phone number (Phone number should contain 10 digits only).

Note: validation of the login page can also be done with these parameters.

Week-4:

Design a web page using CSS (Cascading Style Sheets) which includes the following:

1) Use different font, styles:

In the style definition you define how each selector should work (font, color etc.). Then, in the body of your pages, you refer to these selectors to activate the styles. For example:

```
<HTML>
<HEAD>
<style type="text/css">
B.headline {color:red; font-size:22px; font-family:arial; text-decoration:underline}
</style>
</HEAD>
<BODY>
<b>This is normal bold</b><br>
Selector {cursor:value}
For example:
<html>
<head>
<style type="text/css">
.xlink {cursor:crosshair}
.hlink{cursor:help}
</style>
</head>
<body>
<a href="mypage.htm" class="xlink">CROSS LINK</a>
<a href="mypage.htm" class="hlink">HELP LINK</a>
</b>
</body>
</html>
<b class="headline">This is headline style bold</b>
</BODY>
</HTML>
```

2) Set a background image for both the page and single elements on the page. You can define the background image for the page like this:

```
BODY {background-image:url(myimage.gif);}
```

3) Control the repetition of the image with the background-repeat property.

As background-repeat: repeat

Tiles the image until the entire page is filled, just like an ordinary background image in plain

HTML.

4) Define styles for links as

A:link

A:visited

A:active

A:hover

Example:

<style type="text/css">

A:link {text-decoration: none}

A:visited {text-decoration: none}

A:active {text-decoration: none}

A:hover {text-decoration: underline; color: red;}

</style>

5) Work with layers:

For example:

LAYER 1 ON TOP:

<div style="position:relative; font-size:50px; z-index:2;">LAYER 1</div>

<div style="position:relative; top:-50; left:5; color:red; font-size:80px; z-</pre>

index:1">LAYER 2</div>

LAYER 2 ON TOP:

<div style="position:relative; font-size:50px; z-index:3;">LAYER 1</div>

<div style="position:relative; top:-50; left:5; color:red; font-size:80px; zindex:4">LAYER 2</div>

6) Add a customized cursor:

Selector {cursor:value}

For example:

```
<html>
<head>
<style type="text/css">
.xlink {cursor:crosshair}
.hlink{cursor:help}
</style>
</head>
<body>
<b>
<a href="mypage.htm" class="xlink">CROSS LINK</a>
<br/>
<br/>
<a href="mypage.htm" class="hlink">HELP LINK</a>
</b>
</body>
</html>
```

Week-5:

Write an XML file which will display the Book information which includes the following:

- 1) Title of the book
- 2) Author Name
- 3) ISBN number
- 4) Publisher name
- 5) Edition
- 6) Price

Write a Document Type Definition (DTD) to validate the above XML file.

Display the XML file as follows.

The contents should be displayed in a table. The header of the table should be in color GREY. And the Author names column should be displayed in one color and should be capitalized and in bold. Use your own colors for remaining columns.

Use XML schemas XSL and CSS for the above purpose.

Note: Give at least for 4 books. It should be valid syntactically.

Hint: You can use some xml editors like XML-spy

Week-6:

VISUAL BEANS:

Create a simple visual bean with a area filled with a color.

The shape of the area depends on the property shape. If it is set to true then the shape of the area is Square and it is Circle, if it is false.

The color of the area should be changed dynamically for every mouse click. The color should also be changed if we change the color in the "property window".

Week-7:

1) Install TOMCAT web server and APACHE.

While installation assign port number 4040 to TOMCAT and 8080 to APACHE. Make sure that these ports are available i.e., no other process is using this port.

2) Access the above developed static web pages for books web site, using these servers by putting the web pages developed in week-1 and week-2 in the document root.

Access the pages by using the urls : $\underline{\text{http://localhost:4040/rama/books.html}}$ (for tomcat) $\underline{\text{http://localhost:8080/books.html}}$ (for Apache)

Week-8:

User Authentication:

Assume four users user1,user2,user3 and user4 having the passwords pwd1,pwd2,pwd3 and pwd4 respectively. Write a servelet for doing the following.

- 1. Create a Cookie and add these four user id's and passwords to this Cookie.
- 2. Read the user id and passwords entered in the Login form (week1) and authenticate with the values (user id and passwords) available in the cookies.

If he is a valid user(i.e., user-name and password match) you should welcome him by name(user-name) else you should display "You are not an authenticated user ".

Use init-parameters to do this. Store the user-names and passwords in the webinf.xml and access them in the servlet by using the getInitParameters() method.

Week-9:

Install a database(Mysql or Oracle).

Create a table which should contain at least the following fields: name, password, email-id, phone number(these should hold the data from the registration form).

Practice 'JDBC' connectivity.

Write a java program/servlet/JSP to connect to that database and extract data from the tables and display them. Experiment with various SQL queries.

Insert the details of the users who register with the web site, whenever a new user clicks the submit button in the registration page (week2).

Week-10:

Write a JSP which does the following job:

Insert the details of the 3 or 4 users who register with the web site (week9) by using registration form. Authenticate the user when he submits the login form using the user name and password from the database (similar to week8 instead of cookies).

Week-11:

Create tables in the database which contain the details of items (books in our case like Book name, Price, Quantity, Amount)) of each category. Modify your catalogue page (week 2)in such a way that you should connect to the database and extract data from the tables and display them in the catalogue page using JDBC.

Week-12:

HTTP is a stateless protocol. Session is required to maintain the state.

The user may add some items to cart from the catalog page. He can check the cart page for the selected items. He may visit the catalogue again and select some more items. Here our interest is the selected items should be added to the old cart rather than a new cart. Multiple users can do the same thing at a time(i.e., from different systems in the LAN using the ip-address instead of localhost). This can be achieved through the use of sessions. Every user will have his own session which will be created after his successful login to the website. When the user logs out his session should get invalidated (by using the method session.invalidate()).

Modify your catalogue and cart JSP pages to achieve the above mentioned functionality using sessions.

- 1. Java Server Programming for Professionals, 2nd Edition, Bayross and others, O'reilly, SPD, 2007.
- 2. JDBC, Servlets, and JSP ,Black Book, K. Santosh Kumar, dreamtech.
- 3. Core Web Programming, 2nd Edition, Volume 1, M.Hall and L.Brown, PHPTR.
- 4. Core Web Programming, 2nd Edition, Volume 2, M.Hall and L.Brown, PHPTR.
- 5. Core Java, Volume 1, Horstman and Cornell, 8th Edition, Pearson Education, 2008.
- 6. Core Java, Volume 2, Horstman and Cornell, 8th Edition, Pearson Education, 2008.
- 7. Java Programming: Advanced Topics, 3rd Edition, J.Wiggles worth and P.McMillan, Thomson, 2007.
- 8. Struts 2 for Beginners, S. Shah & V. Shah, The X Team, SPD, 2nd edition.

MALLA REDDY ENGINEERING COLLEGE (Autonomous)

MCA II Year II Semester

L T/P C

DATA WAREHOUSING AND DATA MINING AND INFORMATION SECURITY LAB

List of Sample Problems/Experiments:

i)Data Warehousing and Data Mining:

Task 1: Credit Risk Assessment

Description:

The business of banks is making loans. Assessing the credit worthiness of an applicant is of crucial importance. You have to develop a system to help a loan officer decide whether the credit of a customer is good, or bad. A bank's business rules regarding loans must consider two opposing factors. On the one hand, a bank wants to make as many loans as possible. Interest on these loans is the banks profit source. On the other hand, a bank cannot afford to make too many bad loans. Too many bad loans could lead to the collapse of the bank. The bank's loan policy must involve a compromise: not too strict, and not too lenient.

To do the assignment, you first and foremost need some knowledge about the world of credit.

You can acquire such knowledge in a number of ways.

- 1. Knowledge Engineering. Find a loan officer who is willing to talk. Interview her and try to represent her knowledge in the form of production rules.
- 2. Books. Find some training manuals for loan officers or perhaps a suitable textbook on finance. Translate this knowledge from text form to production rule form.
- 3. Common sense. Imagine yourself as a loan officer and make up reasonable rules which can be used to judge the credit worthiness of a loan applicant.
- 4. Case histories. Find records of actual cases where competent loan officers correctly judged when and when not to, approve a loan application.

The German Credit Data:

Actual historical credit data is not always easy to come by because of confidentiality rules. Here is one such dataset, consisting of 1000 actual cases collected in Germany. credit dataset (original) Excel spreadsheet version of the German credit data.

In spite of the fact that the data is German, you should probably make use of it for this assignment. (Unless you really can consult a real loan officer!)

A few notes on the German dataset

- DM stands for Deutsche Mark, the unit of currency, worth about 90 cents Canadian (but looks and acts like a quarter).
- owns telephone. German phone rates are much higher than in Canada so fewer people own telephones.
- foreign_worker. There are millions of these in Germany (many from Turrkey). It is very hard to get German citizenship if you were not born of German parents.
- There are 20 attributes used in judging a loan applicant. The goal is to classify the applicant into one of two categories, good or bad.

Subtasks: (Turn in your answers to the following tasks)

- 1. List all the categorical (or nominal) attributes and the real-valued attributes separately. (5 marks)
- 2. What attributes do you think might be crucial in making the credit assessment? Come up with some simple rules in plain English using your selected attributes. (5 marks)
- 3. One type of model that you can create is a Decision Tree train a Decision Tree using the complete dataset as the training data. Report the model obtained after training. (10 marks)
- 4. Suppose you use your above model trained on the complete dataset, and classify credit good/bad for each of

the examples in the dataset. What % of examples can you classify correctly? (This is also called testing on the training set) Why do you think you cannot get 100 % training accuracy? (10 marks)

- 5. Is testing on the training set as you did above a good idea? Why or Why not? (10 marks)
- 6. One approach for solving the problem encountered in the previous question is using cross-validation? Describe what is cross-validation briefly. Train a Decision Tree again using cross-validation and report your results. Does your accuracy increase/decrease? Why? (10 marks)
- 7. Check to see if the data shows a bias against "foreign workers" (attribute 20),or "personal-status" (attribute 9). One way to do this (perhaps rather simple minded) is to remove these attributes from the dataset and see if the decision tree created in those cases is significantly different from the full dataset case which you have already done. To remove an attribute you can use the preprocess tab in Weka's GUI Explorer. Did removing these attributes have any significant effect? Discuss. (10 marks)
- 8. Another question might be, do you really need to input so many attributes to get good results? Maybe only a few would do. For example, you could try just having attributes 2, 3, 5, 7, 10, 17 (and 21, the class attribute (naturally)). Try out some combinations. (You had removed two attributes in problem 7. Remember to reload the arff data file to get all the attributes initially before you start selecting the ones you want.) (10 marks)
- 9. Sometimes, the cost of rejecting an applicant who actually has a good credit (case 1) might be higher than accepting an applicant who has bad credit (case 2). Instead of counting the misclassifications equally in both cases, give a higher cost to the first case (say cost 5) and lower cost to the second case. You can do this by using a cost matrix in Weka. Train your Decision Tree again and report the Decision Tree and cross-validation results. Are they significantly different from results obtained in problem 6 (using equal cost)? (10 marks)
- 10. Do you think it is a good idea to prefer simple decision trees instead of having long complex decision trees? How does the complexity of a Decision Tree relate to the bias of the model? (10 marks)
- 11. You can make your Decision Trees simpler by pruning the nodes. One approach is to use Reduced Error Pruning Explain this idea briefly. Try reduced error pruning for training your Decision Trees using cross-validation (you can do this in Weka) and report the Decision Tree you obtain? Also, report your accuracy using the pruned model. Does your accuracy increase? (10 marks)

12.(Extra Credit): How can you convert a Decision Trees into "if-then-else rules". Make up your own small Decision Tree consisting of 2-3 levels and convert it into a set of rules. There also exist different classifiers that output the model in the form of rules - one such classifier in Weka is rules.PART, train this model and report the set of rules obtained. Sometimes just one attribute can be good enough in making the decision, yes, just one! Can you predict what attribute that might be in this dataset? OneR classifier uses a single attribute to make decisions (it chooses the attribute based on minimum error). Report the rule obtained by training a one R classifier. Rank the performance of j48, PART and one R. (10 marks)

Task Resources:

- Mentor lecture on Decision Trees
- Andrew Moore's Data Mining Tutorials (See tutorials on Decision Trees and Cross Validation)
- Decision Trees (Source: Tan, MSU)
- Tom Mitchell's book slides (See slides on Concept Learning and Decision Trees)
- · Weka resources:
 - o Introduction to Weka (html version) (download ppt version)
 - o Download Weka
 - o Weka Tutorial
 - o ARFF format
 - o Using Weka from command line

Task 2: Hospital Management System

Data Warehouse consists Dimension Table and Fact Table.

REMEMBER The following

Dimension

The dimension object (Dimension):

- _ Name
- _ Attributes (Levels), with one primary key
- _ Hierarchies

One time dimension is must.

About Levels and Hierarchies

Dimension objects (dimension) consist of a set of levels and a set of hierarchies defined over those levels. The levels represent levels of aggregation. Hierarchies describe parent-child relationships among a set of levels.

For example, a typical calendar dimension could contain five levels. Two hierarchies can be defined on these levels:

H1: YearL > QuarterL > MonthL > WeekL > DayL

H2: YearL > WeekL > DayL

The hierarchies are described from parent to child, so that Year is the parent of Quarter, Quarter the parent of Month, and so forth.

About Unique Key Constraints

When you create a definition for a hierarchy, Warehouse Builder creates an identifier key for each level of the hierarchy and a unique key constraint on the lowest level (Base Level)

Design a Hospital Management system data warehouse (TARGET) consists of Dimensions Patient, Medicine, Supplier, Time. Where measures are 'NO UNITS', UNIT PRICE.

Assume the Relational database (SOURCE) table schemas as follows

TIME (day, month, year),

PATIENT (patient_name, Age, Address, etc.,)

MEDICINE (Medicine Brand name, Drug name, Supplier, no units, Uinit Price, etc.,)

SUPPLIER: (Supplier_name, Medicine_Brand_name, Address, etc.,)

If each Dimension has 6 levels, decide the levels and hierarchies, Assume the level names suitably.

Design the Hospital Management system data warehouse using all schemas. Give the example 4-

D cube with assumption names.

ii)Information Security

- 1. Working with Sniffers for monitoring network communication (Ethereal)
- 2. Understanding of cryptographic algorithms and implementation of the same in C or C++
- 3. Using openssl for web server browser communication
- 4. Using GNU PGP
- 5. Performance evaluation of various cryptographic algorithms
- 6. Using IPTABLES on Linux and setting the filtering rules
- 7. Configuring S/MIME for e-mail communication
- 8. Understanding the buffer overflow and format string attacks
- 9. Using NMAP for ports monitoring
- 10. Implementation of proxy based security protocols in C or C++ with features like confidentiality, integrity and authentication

Following are some of the web links, which help to solve the above assignments

- http://linuxcommand.org/man_pages/openssl1.html
- http://www.openssl.org/docs/apps/openssl.html
- http://www.queen.clara.net/pgp/art3.html
- http://www.ccs.ornl.gov/~hongo/main/resources/contrib/gpg-howto/gpg-howto.html
- https://netfiles.uiuc.edu/ehowes/www/gpg/gpg-com-0.htm
- http://www.ethereal.com/docs/user-guide/

MALLA REDDY ENGINEERING COLLEGE (Autonomous)

MCA III Year I Semester

L T/P C
4 -/- 3

MOBILE APPLICATION DEVELOPMENT

UNIT I

J2ME Overview

Java 2 Micro Edition and the World of Java, Inside J2ME, J2ME and Wireless Devices *Small Computing Technology:* Wireless Technology, Radio Data Networks, Microwave Technology, Mobile Radio Networks, Messaging, Personal Digital Assistants

UNIT II

J2ME Architecture and Development Environment

J2ME Architecture, Small Computing Device Requirements, Run-Time Environment, MIDlet Programming, Java Language for J2ME, J2ME Software Development Kits, Hello World J2ME Style, Multiple MIDlets in a MIDlet Suite, J2ME Wireless Toolkit

J2ME Best Practices and Patterns: The Reality of Working in a J2ME World, Best Practices

UNIT III

Commands, Items, and Event Processing

J2ME User Interfaces, Display Class, The Palm OS Emulator, Command Class, Item Class, Exception Handling

High-Level Display: Screens: Screen Class, Alert Class, Form Class, Item Class, List Class, Text Box Class, Ticker Class

Low-Level Display: Canvas: The Canvas, User Interactions, Graphics, Clipping Regions, Animation

UNIT IV

Record Management System

Record Storage, Writing and Reading Records, Record Enumeration, Sorting Records, Searching Records, Record Listener

JDBC Objects: The Concept of JDBC, JDBC Driver Types, JDBC Packages, Overview of the JDBC Process, Database Connection, statement Objects, Result set, Transaction Processing, Metadata, Data Types, Exceptions

JDBC and Embedded SQL: Model Programs, Tables, Indexing, Inserting Data into Tables, Selecting Data from a Table, Metadata, Updating Tables, Deleting Data form a Table, Joining Tables, Calculating Data, Grouping and Ordering Data, Subqueries, VIEWs

UNIT V

Generic Connection Framework

The Connection, Hypertext Transfer Protocol, Communication Management Using HTTP Commands, Session Management, Transmit as a Background Process

TEXT BOOK

1. J2ME: The Complete Reference, James Keogh, Tata McGrawHill.

- 1. Enterprise J2ME: Developing Mobile Java Applications Michael Juntao Yuan, Pearson Education, 2004
- 2. Beginning Java ME Platform, Ray Rischpater, Apress, 2009
- 3. Beginning J2ME: From Novice to Professional, Third Edition, Sing Li, Jonathan B. Knudsen, Apress, 2005
- 4. Kicking Butt with MIDP and MSA: Creating Great Mobile Applications, 1st edition, J. Knudsen, Pearson.

MALLA REDDY ENGINEERING COLLEGE (Autonomous)

MCA III Year I Semester

L T/P C
4 -/- 3

SOFTWARE TESTING METHODOLOGIES

UNIT I

Introduction:- Purpose of testing, Dichotomies, model for testing, consequences of bugs, taxonomy of bugs. Flow graphs and Path testing:- Basics concepts of path testing, predicates, path predicates and achievable paths, path sensitizing, path instrumentation, application of path testing.

UNIT II

Transaction Flow Testing:-transaction flows, transaction flow testing techniques. Dataflow testing:- Basics of dataflow testing, strategies in dataflow testing, application of dataflow testing.

UNIT III

Domain Testing:-domains and paths, Nice & ugly domains, domain testing, domains and interfaces testing, domain and interface testing, domains and testability.

Paths, Path products and Regular expressions:- path products & path expression, reduction procedure, applications, regular expressions & flow anomaly detection.

UNIT IV

Logic Based Testing:- overview, decision tables, path expressions, kv charts, specifications. State, State Graphs and Transition testing:- state graphs, good & bad state graphs, state testing, Testability tips.

UNIT V

Graph Matrices and Application:-Motivational overview, matrix of graph, relations, power of a matrix, node reduction algorithm, building tools. (Student should be given an exposure to a tool like JMeter or Win-runner).

TEXT BOOKS:

- 1. Software Testing techniques Baris Beizer, Dreamtech, second edition.
- 2. Software Testing Tools Dr.K.V.K.K.Prasad, Dreamtech.

- 1. The craft of software testing Brian Marick, Pearson Education.
- 2. Software Testing, 3rd edition, P.C. Jorgensen, Aurbach Publications (Dist. by SPD).
- 3. Software Testing in the Real World Edward Kit, Pearson.
- 4. Effective methods of Software Testing, Perry, John Wiley, 2nd Edition, 1999.
- 5. Art of Software Testing Meyers, John Wiley.
- 6. Software Testing, N. Chauhan, Oxford University Press.
- 7. Software Testing, M.G. Limaye, TMH.
- 8. Software Testing, S. Desikan, G. Ramesh, Pearson.
- 9. Foundations of Software Testing, D. Graham & Others, Cengage Learning.

MALLA REDDY ENGINEERING COLLEGE (Autonomous)

MCA III Year I Semester

L T/P C
4 -/- 3

OBJECT ORIENTED ANALYSIS AND DESIGN (using UML)

UNIT I

Introduction to UML: Importance of modeling, principles of modeling, object oriented modeling, conceptual model of the UML, Architecture, Software Development Life Cycle.

UNIT II

Basic Structural Modeling: Classes, Relationships, common Mechanisms, and diagrams.

Advanced Structural Modeling: Advanced classes, advanced relationships, Interfaces, Types and Roles, Packages.

Class & Object Diagrams: Terms, concepts, modeling techniques for Class & Object Diagrams.

UNIT III

Basic Behavioral Modeling-I: Interactions, Interaction diagrams.

Basic Behavioral Modeling-II: Use cases, Use case Diagrams, Activity Diagrams.

UNIT IV

Advanced Behavioral Modeling: Events and signals, state machines, processes and Threads, time and space, state chart diagrams.

Architectural Modeling: Component, Deployment, Component diagrams and Deployment diagrams.

UNIT V

Patterns and Frameworks, Artifact Diagrams. Case Study: The Unified Library application

TEXT BOOKS:

- 1. Grady Booch, James Rumbaugh, Ivar Jacobson : The Unified Modeling Language User Guide, Pearson Education 2nd Edition
- Hans-Erik Eriksson, Magnus Penker, Brian Lyons, David Fado: UML 2 Toolkit, WILEY-Dreamtech India Pvt. Ltd.

- 1. Meilir Page-Jones: Fundamentals of Object Oriented Design in UML, Pearson Education.
- 2. Pascal Roques: Modeling Software Systems Using UML2, WILEY-Dreamtech India Pvt. Ltd.
- 3. Atul Kahate: Object Oriented Analysis & Design, The McGraw-Hill Companies.
- 4. Mark Priestley: Practical Object-Oriented Design with UML,TATA McGrawHill.
- 5. Appling UML and Patterns: An introduction to Object Oriented Analysis and Design and Unified Process, Craig Larman, Pearson Education.
- 6. Object-Oriented Analysis and Design with the Unified Process By John W. Satzinger, Robert B Jackson and Stephen D Burd, Cengage Learning.
- 7. UML and C++,R.C.Lee, and W.M.Tepfenhart,PHI.
- 8. Object Oriented Analysis, Design and Implementation, B. Dathan, S. Ramnath, Universities Press.
- 9. OODesign with UML and Java, K.Barclay, J.Savage, Elsevier.
- 10. Learning UML 2.0, Russ Miles and Kim Hamilton, O'Reilly, SPD

MALLA REDDY ENGINEERING COLLEGE (Autonomous)

MCA III Year I Semester L T/P C

4 -/- 3

ETHICAL HACKING (ELECTIVE-III)

UNIT I

Introduction to Ethical Hacking, Ethics, and Legality:

Ethical Hacking Terminology, Different Types of Hacking Technologies, Different Phases Involved in Ethical Hacking and Stages of Ethical Hacking: Passive and Active Reconnaissance, Scanning, Gaining Access, Maintaining Access, Covering Tracks, Hacktivism, Types of Hacker Classes, Skills Required to Become an Ethical Hacker, Vulnerability Research, Ways to Conduct Ethical Hacking, Creating a Security Evaluation Plan, Types of Ethical Hacks, Testing Types, Ethical Hacking Report

Footprinting and Social Engineering:

Footprinting, Information Gathering Methodology, Competitive Intelligence, DNS Enumeration Whois and ARIN Lookups, Types of DNS Records, Traceroute, E-Mail Tracking, Web Spiders, Social Engineering, Common Types Of Attacks, Insider Attacks, Identity Theft, Phishing Attacks, Online Scams, URL Obfuscation, Social-Engineering Countermeasures.

UNIT II

Scanning and Enumeration

Scanning, types of Scanning, CEH Scanning Methodology, Ping Sweep Techniques, Nmap Command Switches, SYN, Stealth, XMAS, NULL, IDLE, and FIN Scans, TCP Communication Flag Types, War-Dialing Techniques, Banner Grabbing and OS Fingerprinting Techniques, Proxy Servers, Anonymizers , HTTP Tunneling Techniques, IP Spoofing Techniques, Enumeration, Null Sessions, SNMP Enumeration, Windows 2000 DNS Zone Transfer, Steps Involved in Performing Enumeration.

System Hacking

Understanding Password-Cracking Techniques, Understanding the Lan Manager Hash Cracking Windows 2000 Passwords, Redirecting the SMB Logon to the Attacker SMB Redirection, SMB Relay MITM Attacks and Countermeasures NetBIOS DoS Attacks, Password-Cracking Countermeasures, Understanding Different Types of Passwords Passive Online Attacks, Active Online Attacks, Offline Attacks Nonelectronic Attacks, Understanding Keyloggers and Other Spyware Technologies Understand Escalating Privileges, Executing Applications, Buffer Overflows, Understanding Rootkits Planting Rootkits on Windows 2000 and XP Machines, Rootkit Embedded TCP/IP Stack Rootkit Countermeasures, Understanding How to Hide Files, NTFS File Streaming NTFS Stream Countermeasures, Understanding Steganography Technologies, Understanding How to Cover Your Tracks and Erase Evidence, Disabling Auditing, Clearing the Event Log

Trojans, Backdoors, Viruses, and Worms

Trojans and Backdoors, Overt and Covert Channels, Types of Trojans, Reverse-Connecting Trojans, Netcat Trojan Indications of a Trojan Attack, Wrapping, Trojan Construction Kit and Trojan Makers, Countermeasure Techniques in reventing Trojans, Trojan-Evading Techniques, System File Verification Sub-objective to Trojan Countermeasures Viruses and Worms, Difference between a Virus and a Worm , Types of Viruses, Understand Antivirus Evasion Techniques, Understand Virus Detection Methods

Sniffers

Protocols Susceptible to Sniffing, Active and Passive Sniffing, ARP Poisoning, Ethereal Capture and Display Filters, MAC Flooding, DNS Spoofing Techniques, Sniffing Countermeasures

Denial of Service and Session Hijacking

Denial of Service, Types of DoS Attacks, DDoS Attacks, BOTs/BOTNETs, "Smurf" Attack, "SYN" Flooding, DoS/DDoS Countermeasures, Session Hijacking, Spoofing vs. Hijacking, Types of Session Hijacking, Sequence Prediction, Steps in Performing Session Hijacking, Prevention of Session Hijacking

UNIT IV

Hacking Web Servers, Web Application Vulnerabilities, and Web-Based Password Cracking Techniques Hacking Web Servers, Types of Web Server Vulnerabilities, Attacks against Web Servers, IIS Unicode Exploits, Patch Management Techniques, Web Server Hardening Methods Web Application Vulnerabilities, Objectives of Web Application Hacking, Anatomy of an Attack, W eb Application Threats, Google Hacking, Web Application Countermeasures Web-Based Password Cracking Techniques, Authentication Types, Password Cracker, Password Attacks: Classification ,Password-Cracking Countermeasures

SQL Injection and Buffer Overflows

SQL Injection, Steps to Conduct SQL Injection, SQL Server Vulnerabilities, SQL Injection Counter measures Buffer Overflows, Types of Buffer Overflows and Methods of Detection, Stack-Based Buffer Overflows, Buffer Overflow Mutation Techniques

UNIT V

Linux Hacking

Linux Basics, Compile a Linux Kernel, GCC Compilation Commands, Install Linux Kernel Modules, Linux Hardening Methods

Penetration Testing Methodologies

Security Assessments, Penetration Testing Methodologies, Penetration Testing Steps, Pen-Test Legal Framework Automated Penetration Testing Tools ,Pen-Test Deliverables

TEXT BOOKS:

1. CEH official Certfied Ethical Hacking Review Guide, Wiley India Edition

- 1. Hacking Exponsed Web 2.0, by Rich Annings, Himanshu Dwivedi, Zane Lackey, Tata Mcgraw hill Edition
- 2. Ethical Hacking & Network Defense, Michael T. Simpson edition
- 3. Hacking Exposed Windows, Joel Scambray, cissp, Stuart Mcclure, Cissp, Third Edition, Tata Mcgraw hill edition
- 4. Hacking Exposed Window server 2003, Joel Scambray Stuart Mcclure, Tata Mcgraw hill Edition

MALLA REDDY ENGINEERING COLLEGE (Autonomous)

MCA III Year I Semester L T/P C

4 -/- 3

MULTIMEDIA AND RICH INTERNET APPLICATIONS (ELECTIVE-III)

UNIT I

Introduction to Multimedia

Internet and Multimedia communications, Multimedia Networks, Multimedia Applications, Multimedia Information representation- Digitization Principles, Text, Images, Audio and Video, Compression Methods-Basic Coding Methods – Run Length coding, Huffman coding, Arithmetic coding, Discrete Cosine Transform, Differential PCM, Motion Compensated Prediction, Video Compression - JPEG, H.261, MPEG-1 Video, MPEG 2 and 3 Video, H.263, Wavelet and Fractal Image Compression, Audio Compression.

UNIT II

Multimedia Applications in Networks.

Introduction, Application Level Framing, Audio/Video Conferencing-Session Directories, Audio/Video Conferencing, Adaptive Applications, Reciever Hetrogenity, Real Time Application with Resource Reservation ,Video Server, Applications requiring reliable multicast - White Board , Network Text Editor for Shared Text Editing, Multi Talk, Multicast file transfer, MultiMedia Applications on the World Wide Web - Multicast Web Page Sharing, Audio/Video Streams in the www. Interactive Multiplayer Games.

UNIT III

Web 2.0

What is web 2.0, Search, Content Networks, User Generated Content, Blogging, Social Networking, Social Media, Tagging, Social Marking, Rich Internet Applications, Web Services, Mashups, Location Based Services, XML, RSS, Atom, JSON, and VoIP, Web 2.0 Monetization and Business Models, Future of the Web.

UNIT IV

Rich Internet Applications(RIAs) with Adobe Flash and Flex

Adobe Flash- Introduction, Flash Movie Development, Learning Flash with Hands-on Examples, Publish your flash movie, Creating special effects with Flash, Creating a website splash screen, action script, web sources. Adobe Flex 2- Introduction, Flex Platform Overview, Creating a Simple User Interface, Accessing XML data from your application, Interacting with Server Side Applications, Custumizing your User Interface, Creating Charts and Graphs, Connection Independent RIAs on the desktop -Adobe Integrated Runtime(AIR), Flex 3 Beta.

UNIT V

Ajax- Enabled Rich Internet Application

Introduction, Traditional Web Applications vs Ajax Applications, Rich Internet Application with Ajax, History of Ajax, Raw Ajax example using xml http request object, Using XML, Creating a full scale Ajax Enabled application, Dojo ToolKit.

TEXT BOOKS:

- 1. Multimedia Communications: Protocols and Applications, Franklin F Kuo, J. Joaquin Garcia, Wolf gang Effelsberg, Prentice Hall Publications.
- 2. Multimedia Communications: Applications, Networks, Protocols and Standards, Fred Halsall, Addison Wesley Publications.
- 3. AJAX, Rich Internet Applications, and Web Development for Programmers, Paul J Deitel and Harvey M Deitel, Deitel Developer Series, Pearson education.

- 1. Professional Adobe Flex 2, Rich Tretola, Simon barber and Renaun Erickson, Wrox, Wiley India Edition.
- 2. Multimedia Information Networking, Nalin K Sharda, PHI Learning.
- 3. Multimedia Computing, Communications & Applications , Ralf Steinmetz and Klara Nahrstedt, Pearson Education.
- 4. Multimedia Communication Systems: techniques, standards and networks, K.R.Rao,Bojkovic and Milovanovic.,PHI Learning.
- 5. Programming Flex 3, C. Kazoun and J. Lott, SPD.
- 6. Dojo, J.E. Harmon, Pearson Education.
- 7. Adobe Flex 3:Training from the Source, Tapper & others, Pearson Education.
- 8. Principles of Multimedia, R. Parekh, TMH.
- 9. Mastering Dojo, R. Gill, C. Riecke and A. Russell, SPD.

MALLA REDDY ENGINEERING COLLEGE (Autonomous)

MCA III Year I Semester

L T/P C
4 -/- 3

INFORMATION RETRIEVAL SYSTEMS (ELECTIVE-III)

UNIT I

Introduction: Definition, Objectives, Functional Overview, Relationship to DBMS, Digital libraries and Data Warehouses, **Information Retrieval System Capabilities -** Search, Browse, Miscellaneous.

UNIT II

Cataloging and Indexing: Objectives, Indexing Process, Automatic Indexing, Information Extraction,

Data Structures: Introduction, Stemming Algorithms, Inverted file structures, N-gram data structure, PAT data structure, Signature file structure, Hypertext data structure - Automatic Indexing: Classes of automatic indexing, Statistical indexing, Natural language, Concept indexing, Hypertext linkages

UNIT III

Document and Term Clustering: Introduction, Thesaurus generation, Item clustering, Hierarchy of clusters - **User Search Techniques:** Search statements and binding, Similarity measures and ranking, Relevance feedback, Selective dissemination of information search, Weighted searches of Boolean systems, Searching the Internet and hypertext - **Information Visualization**: Introduction, Cognition and perception, Information visualization technologies.

UNIT IV

Text Search Algorithms: Introduction, Software text search algorithms, Hardware text search systems. **Information System Evaluation:** Introduction, Measures used in system evaluation, Measurement example – TREC results.

UNIT V

Multimedia Information Retrieval – Models and Languages – Data Modeling, Query Languages, Indexing and Searching - **Libraries and Bibliographical Systems** – Online IR Systems, OPACs, Digital Libraries.

TEXT BOOKS:

- Information Storage and Retrieval Systems: Theory and Implementation By Kowalski, Gerald, Mark T Maybury Kluwer Academic Press, 2000.
- 2. Modern Information Retrival By Ricardo Baeza-Yates, Pearson Education, 2007.
- 3. Information Retrieval: Algorithms and Heuristics By David A Grossman and Ophir Frieder, 2 Edition, Springer International Edition, 2004. nd

- 1. Information Retrieval Data Structures and Algorithms By William B Frakes, Ricardo Baeza-Yates, Pearson Education, 1992.
- 2. Information Storage & Retieval By Robert Korfhage John Wiley & Sons.
- 3. Introduction to Information Retrieval By Christopher D. Manning and Prabhakar Raghavan, Cambridge University Press, 2008.

MALLA REDDY ENGINEERING COLLEGE (Autonomous)

MCA III Year I Semester L T/P C

4 -/- 3

SEMANTIC WEB AND SOCIAL NETWORKS (ELECTIVE-III)

UNIT I: Web Intelligence

Thinking and Intelligent Web Applications, The Information Age ,The World Wide Web, Limitations of Todays Web, The Next Generation Web, Machine Intelligence, Artifical Intelligence, Ontology, Inference engines, Software Agents, Berners-Lee www, Semantic Road Map, Logic on the semantic Web.

UNIT II: Knowledge Representation for the Semantic Web Ontologies and their role in the semantic web, Ontologies Languages for the Semantic Web -Resource Description Framework (RDF) / RDF Schema, Ontology Web Language(OWL), UML, XML/XML Schema.

UNIT III: Ontology Engineering

Ontology Engineering, Constructing Ontology, Ontology Development Tools, Ontology Methods, Ontology Sharing and Merging, Ontology Libraries and Ontology Mapping, Logic, Rule and Inference Engines.

UNIT IV: Semantic Web Applications, Services and Technology Semantic Web applications and services, Semantic Search, e-learning, Semantic Bioinformatics, Knowledge Base, XML Based Web Services, Creating an OWL-S Ontology for Web Services, Semantic Search Technology, Web Search Agents and Semantic Methods,

UNIT V: Social Network Analysis and semantic web

What is social Networks analysis, development of the social networks analysis, Electronic Sources for Network Analysis - Electronic Discussion networks, Blogs and Online Communities, Web Based Networks. Building Semantic Web Applications with social network features.

TEXT BOOKS:

- 1. Thinking on the Web Berners Lee, Godel and Turing, Wiley interscience, 2008.
- 2. Social Networks and the Semantic Web ,Peter Mika,Springer,2007.

- 1. Semantic Web Technologies ,Trends and Research in Ontology Based Systems, J.Davies,Rudi Studer,Paul Warren, John Wiley & Sons.
- 2. Semantic Web and Semantic Web Services -Liyang Lu Chapman and Hall/CRC Publishers, (Taylor & Francis Group)
- 3. Information Sharing on the semantic Web Heiner Stuckenschmidt; Frank Van Harmelen, Springer Publications.
- 4. Programming the Semantic Web, T. Segaran, C. Evans, J. Taylor, O'Reilly, SPD.

MALLA REDDY ENGINEERING COLLEGE (Autonomous)

MCA III Year I Semester

L T/P C

4 -/- 3

WEB SERVICES (ELECTIVE-IV)

UNIT I

Evolution and Emergence of Web Services - Evolution of distributed computing, Core distributed computing technologies – client/server, CORBA, JAVA RMI, Micro Soft DCOM, MOM, Challenges in Distributed Computing, role of J2EE and XML in distributed computing, emergence of Web Services and Service Oriented Architecture (SOA).

UNIT II

Introduction to Web Services – The definition of web services, basic operational model of web services, tools and technologies enabling web services, benefits and challenges of using web services - **Web Services Architecture** – Web services Architecture and its characteristics, core building blocks of web services, standards and technologies available for implementing web services, web services communication, basic steps of implementing web services, developing web services enabled applications.

UNIT III

 $\label{lem:core fundamentals of SOAP - SOAP Message Structure, SOAP encoding , SOAP message exchange models, SOAP communication and messaging, SOAP security - \\ \begin{subarray}{c} \textbf{Developing Web} \end{subarray}$

Services using SOAP – Building SOAP Web Services, developing SOAP Web Services using Java, limitations of SOAP.

UNIT IV

Describing Web Services – WSDL – WSDL in the world of Web Services, Web Services life cycle, anatomy of WSDL definition document, WSDL bindings, WSDL Tools, limitations of WSDL - **Discovering Web Services** – Service discovery, role of service discovery in a SOA, service discovery mechanisms, UDDI – UDDI Registries, uses of UDDI Registry, Programming with UDDI, UDDI data structures, support for categorization in UDDI Registries, Publishing API, Publishing information to a UDDI Registry, searching information in a UDDI Registry, deleting information in a UDDI Registry, limitations of UDDI.

UNIT V

Web Services Interoperability – Means of ensuring Interoperability, Overview of .NET and J2EE.

Web Services Security – XML security frame work, XML encryption, XML digital signature, XKMS structure, guidelines for signing XML documents.

TEXT BOOKS:

- 1. Developing Java Web Services, R. Nagappan, R. Skoczylas, R.P. Sriganesh, Wiley India, 2008.
- 2. Developing Enterprise Web Services, S. Chatterjee, J. Webber, Pearson Education, 2008.
- 3. XML, Web Services, and the Data Revolution, F.P. Coyle, Pearson Education.

- 1. Building Web Services with Java, 2nd Edition, S. Graham and others, Pearson Edn., 2008.
- 2. Java Web Services, D.A. Chappell & T. Jewell, O'Reilly, SPD.
- 3. McGovern, et al., "Java Web Services Architecture", Morgan Kaufmann Publishers, 2005.
- 4. J2EE Web Services, Richard Monson-Haefel, Pearson Education.
- 5. Web Services, G. Alonso, F. Casati and others, Springer, 2005.
- 6. Java Web Services Programming, R. Mogha, V.V. Preetham, Wiley India Pvt. Ltd.

MALLA REDDY ENGINEERING COLLEGE (Autonomous)

MCA III Year I Semester L T/P C

4 -/- 3

HUMAN COMPUTER INTERACTION (ELECTIVE-IV)

UNIT I

Introduction: Importance of user Interface – definition, importance of good design. Benefits of good design. A brief history of Screen design.

The graphical user interface – popularity of graphics, the concept of direct manipulation, graphical system, Characteristics, Web user – Interface popularity, characteristics- Principles of user interface.

UNIT II

Design process – Human interaction with computers, importance of human characteristics human consideration, Human interaction speeds, understanding business junctions.

Screen Designing:- Design goals - Screen planning and purpose, organizing screen elements, ordering of screen data and content - screen navigation and flow - Visually pleasing composition - amount of information - focus and emphasis - presentation information simply and meaningfully - information retrieval on web - statistical graphics – Technological consideration in interface design.

Windows - New and Navigation schemes selection of window, selection of devices based and screen based controls.

Components – text and messages, Icons and increases – Multimedia, colors, uses problems, choosing colors.

UNIT IV

Software tools – Specification methods, interface – Building Tools.

UNIT V

Interaction Devices - Keyboard and function keys - pointing devices - speech recognition digitization and generation – image and video displays – drivers.

TEXT BOOKS:

- 1. The essential guide to user interface design, Wilbert O Galitz, Wiley Dream Tech.
- 2. Designing the user interface. 3rd Edition Ben Shneidermann, Pearson Education Asia

- 1. Human Computer Interaction. Alan Dix, Janet Fincay, Gre Goryd, Abowd, Russell Bealg, Pearson Education
- 2. Interaction Design Prece, Rogers, Sharps. Wiley Dreamtech.
- 3. User Interface Design, Soren Lauesen, Pearson Education.
- 4. Human Computer Interaction, D.R. Olsen, Cengage Learning.
- 5. Human Computer Interaction, Smith Atakan, Cengage Learning.

MALLA REDDY ENGINEERING COLLEGE (Autonomous)

MCA III Year I Semester L T/P C

4 -/- 3

DESIGN PATTERNS (ELECTIVE-IV)

UNIT-I

Introduction: What Is a Design Pattern?, Design Patterns in Smalltalk MVC, Describing Design Patterns, The Catalog of Design Patterns, Organizing the Catalog, How Design Patterns Solve Design Problems, How to select a Design Pattern, How to Use a Design Pattern.

A Case Study: Designing a Document Editor: Design Problems, Document Structure, Formatting, Embellishing the User Interface, Supporting Multiple Look-and-Feel Standards, Supporting Multiple Window Systems, User Operations Spelling Checking and Hyphenation, Summary .

Creational Patterns: Abstract Factory, Builder, Factory Method, Prototype, Singleton, Discussion of Creational Patterns.

UNIT-III

Structural Pattern Part-I: Adapter, Bridge, Composite.

Structural Pattern Part-II: Decorator, acade, Flyweight, Proxy.

UNIT-IV

Behavioral Patterns Part-I: Chain of Responsibility, Command, Interpreter, Iterator.

Behavioral Patterns Part-II: Mediator, Memento, Observer.

UNIT-V

Behavioral Patterns Part-II (cont'd):State, Strategy, Template Method, Visitor, Discussion of Behavioral Patterns. What to Expect from Design Patterns, A Brief History, The Pattern Community An Invitation, A Parting Thought.

TEXT BOOK:

1. Design Patterns By Erich Gamma, Pearson Education

- 1. Pattern's in JAVA Vol-I By Mark Grand, Wiley DreamTech.
- 2. Pattern's in JAVA Vol-II By Mark Grand, Wiley DreamTech.
- 3. JAVA Enterprise Design Patterns Vol-III By Mark Grand , Wiley DreamTech.
- 4. Head First Design Patterns By Eric Freeman-Oreilly-spd
- 5. Design Patterns Explained By Alan Shalloway, Pearson Education.
- 6. Pattern Oriented Software Architecture, F. Buschmann & others, John Wiley & Sons.

MALLA REDDY ENGINEERING COLLEGE (Autonomous)

MCA III Year I Semester L T/P C

4 -/- 3

DISTRIBUTED DATABASES (ELECTIVE-IV)

UNIT I

Features of Distributed versus Centralized Databases, Principles of Distributed Databases, Levels Of Distribution Transparency, Reference Architecture for Distributed Databases, Types of Data Fragmentation, Integrity Constraints in Distributed Databases, Distributed Database Design.

Translation of Global Queries to Fragment Queries, Equivalence transformations for Queries, Transforming Global Queries into Fragment Queries, Distributed Grouping and Aggregate Function Evaluation, Parametric Queries. Optimization of Access Strategies, A Framework for Query Optimization, Join Queries, General Queries

UNIT III

The Management of Distributed Transactions, A Framework for Transaction Management, Supporting Atomicity of Distributed Transactions, Concurrency Control for Distributed Transactions, Architectural Aspects of Distributed Transactions Concurrency Control, Foundation of Distributed Concurrency Control, Distributed Deadlocks, Concurrency Control based on Timestamps, Optimistic Methods for Distributed Concurrency Control.

UNIT IV

Reliability, Basic Concepts, Non-blocking Commitment Protocols, Reliability and concurrency Control, Determining a Consistent View of the Network, Detection and Resolution of Inconsistency, Checkpoints and Cold Restart, Distributed Database Administration, Catalog Management in Distributed Databases, Authorization and Protection.

UNIT V

Architectural Issues, Alternative Client/Server Architectures, Cache Consistency, Object Management, Object Identifier Management, Pointer Swizzling, Object Migration, Distributed Object Storage, Object Query Processing, Object Query Processor Architectures, Query Processing Issues, Query Execution, Transaction Management, Transaction Management in Object DBMSs, Transactions as Objects Database Integration, Scheme Translation, Scheme Integration, Query Processing Query Processing Layers in Distributed Multi-DBMSs, Query Optimization Issues Transaction. Management Transaction and Computation Model, Multidatabase Concurrency Control, Multidatabase Recovery, Object Orientation and Interoperability, Object Management Architecture CORBA and Database interoperability, Distributed Component Object Model, COM/OLE and Database Interoperability, PUSH-Based Technologies

TEXT BOOKS:

- 1. Distributed Databases Principles & Systems, Stefano Ceri, Giuseppe Pelagatti, TMH.
- 2. Principles of Distributed Database Systems, M. Tamer Ozsu, Patrick Valduriez, Pearson Education, 2nd Edition.

REFERENCE BOOKS:

1. Distributed Database Systems, Chhanda Ray, Pearson.

MALLA REDDY ENGINEERING COLLEGE (Autonomous)

MCA III Year I Semester

L T/P C
- -/- 2

MOBILE APPLICATIONS DEVELOPMENT LAB

Mobile Application Development (Through J2ME) Laboratory

Objective:

In this lab, a student is expected to design, implement, document and present a mobile client/server system using standard Java and Java 2 Micro Edition (J2ME) platform. Specifically it is required to design and implement a system that consists mainly of a mobile client (MC) and a Proxy Server (PS). MC will be written in J2ME, MIDP 2.0, while PS will be written in standard Java. It is necessary to use a mobile phone emulator to develop and demonstrate the experiments.

It may be necessary to use other components or existing resources (servers) as needed. For instance a database local to PS or a web service available on the Internet that can be invoked by the PS.

Week - 1: Installation of Java Wireless Toolkit (J2ME)

- 1) If the Java Development Kit (JDK) is not there or only having the Java Runtime Environment (JRE) installed, install the latest JDK from http://java.sun.com/javase/downloads/index.jsp. Current stable release of Java is JDK 6 Update 7 but check the web page in case there are newer non-beta releases available.
- 2) Next, download the **Java Wireless Toolkit** (formerly called J2ME Wireless Toolkit) from: http://java.sun.com/products/sjwtoolkit/download.html.
- 3) Run the installer (for example, for Windows it is: sun_java_wireless_toolkit- 2_5_2-windows.exe). The installer checks whether a compatible Java environment has been pre-installed. If not, it is necessary to uninstall old versions of Java and perform Step 1 again.

Once after successful installation of Java and the tool kit compile this program and run the following program in the toolkit.

Steps to run this program in toolkit:

- 1. Start -> All Programs -> Sun Java Tool Kit -> Wireless Tool Kit
- 2. Click New Project Enter Project Name -> Enter Class Name -> Click on Create Project.
- 3. Choose appropriate API Selection and Configurations.
- 4. Place Java Source file in WTK2.1 / WTK2.2\apps\projectname\src
- 5. Build the Project.
- 6. Run the Project.

import javax.microedition.lcdui.*;
import javax.microedition.midlet.*;

public class HelloWorld extends MIDlet{
 private Form form;

```
private Display display;

public HelloWorld(){
    super();
}

public void startApp(){
    form = new Form("Hello World");
    String msg = "Hello World!!!!!!";
    form.append(msg);
    display = Display.getDisplay(this);
    display.setCurrent(form);
}

public void pauseApp(){}

public void destroyApp(boolean unconditional){
    notifyDestroyed();
    }
}
```

Week - 2 Working with J2ME Features:

Working with J2ME Features: Say, creating a *Hello World* program Experiment with the most basic features and mobile application interaction concepts (lists, text boxes, buttons, radio boxes, soft buttons, graphics, etc)

2.1 Create a program which creates to following kind of menu.

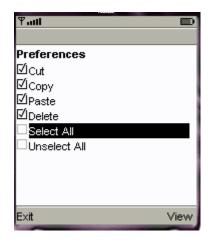
- * cut
- * copy
- * past
- * delete
- * select all
- * unselect all

2.2 Event Handling.

Create a menu which has the following options:

- * cut can be on/off
- * copy can be on/off
- * paste can be on/off
- * delete can be on/off
- * select all put all 4 options on
- * unselect all put all 4 options off





2.3. Input checking

Create an MIDP application which examine,

that a phone number, which a user has entered is in the given format.

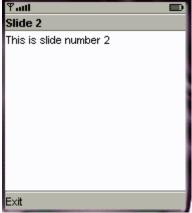
- * Area code should be one of the following: 040, 041, 050, 0400, 044
- * There should 6-8 numbers in telephone number (+ area code)

Week - 3 Threads & High Level UI:

3.1. Create a slide show which has three slides, which includes only text. Program should change to the new slide after 5 seconds.

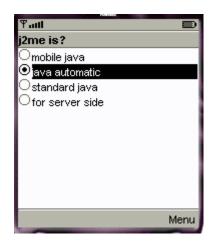
After the third slide program returns to the first slide.





3.2 High-level UI

Create a MIDP application, which show to the user 5-10 quiz questions. All questions have 4 possible options and one right option exactly. Application counts and shows to the user how any right answers were right and shows them to user.



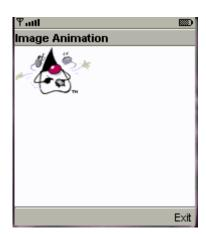
3.3 Create a MIDP application, where the user can enter player name and points. The program saves the information to the record using RMS at MIDP device. Program should also print out the top 10 player list to the end user. You can use this class in your game if you made own class for saving and reading record sets.



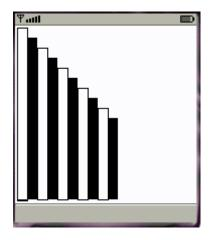
Week - 4 Working on Drawing and Images

4.1 Create a slide show which has three slides, which includes pictures at PNG format. Program should change to the new slide other 5 seconds.

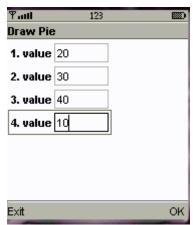


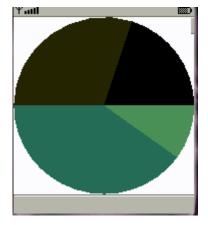


4.2 Create a MIDP application, which draws a bar graph to the display. Data values can be given at int[] array.



4.3 Create a MIDP application, which draws a bar graph to the display. Data values can be given at int[] array. You can enter four data (integer) values to the input text field.





Week - 5 Developing Networked Applications using the Wireless Toolkit

Creating a Simple Client-Server Application

Create, compile and run a basic UDP-based client-server application.

Creating the Datagram Server project

- 1) Click on Wireless Toolkit 2.5.2 under the group: All Programs—Sun Java (TM) Wireless Toolkit 2.5.2.
- 2) Click on 'New Project...' button.
- 3) Enter project name as 'DatagramServer'. Enter MIDlet name as 'DatagramServer'. Note that the Midlet name is the same as the name of the class in the source code, which extends the MIDlet class, otherwise the application won't run.
- 4) Another window pops up where it is required to select a target platform. Select 'MIDP 1.0' from the drop down list.
- 5) After clicking OK, the project is created; and the Wireless Toolkit tells that the name of the folder where source code files are created. The path of the source code folder is displayed in the debug output window.

Creating and Compiling the Datagram Server source files

The Wireless Toolkit does not come with an IDE by default so Use any IDE or a text editor like *Notepad*.

- 1) Create a new text file called **DatagramServer.java** in the source folder of the project. The exact path of this folder is displayed in the Wireless Toolkit window.
- 2) Paste contents **DatagramServer.java** from into the source file.

Running your Server application on the Phone simulator

- 1) After compiling the project successfully, click on the Run button in the Wireless Toolkit window.
- 2) A graphical window depicting a phone handset will appear with the name of your application highlighted on its screen as shown below.
- 3) To start the application, click on the right soft-key (marked with a dot) below the 'Launch' command.
- 4) The phone simulator might ask if it is OK to run the network application. Select 'Yes' by clicking on the appropriate soft-key. The server is now up and running.
- 5) Keep the server running during the creation, compilation and running of the Datagram Client application.

Creating the Datagram Client project

- 1) Use the same instance of the Wireless Toolkit that is used for creating and compiling the Datagram Server project.
- 2) Click on 'New Project...' button.
- 3) A new window pops up. Enter project name as '**DatagramClient**'. Enter MIDlet name as '**DatagramClient**'. Note that the Midlet name is the same as the name of the class in the source code, which extends the MIDlet class.
- 4) Another window pops up where one has to select a target platform. Select 'MIDP 1.0' from the drop down list.
- 5) After clicking OK, the project is created and the Wireless Toolkit tells where to place the source code files. The path of the source code folder is displayed in the debug output window as explained before.

Creating and Compiling the DatagramClient source files

- 1) Create a new text file called **DatagramClient.java** in the source folder of the project.
- 2) Paste contents **DatagramClient.java** into the source file.
- 3) Then click on the Build button in the Wireless Toolkit window. If the compilation is OK, it will say Build Complete in the window's debug output window, otherwise it will show the errors. <u>Note</u>: In the source code, use the System.out.println() statement to output debug information to this window.

Running your Client application on the Phone simulator

- 1) After compiling the project successfully, click on the Run button in the Wireless Toolkit window.
- 2) A graphical window depicting a phone handset will appear with the name of the application highlighted on its screen.
- 3) To start the application, click on the right soft-key (marked with a dot) below the 'Launch' command.
- 4) The phone simulator might ask if it is OK to run the network application. Select 'Yes' by clicking on the appropriate soft-key. The client is now up and running.
- 5) When the client executes on the phone simulator, one should see a text box with the caption 'Message'. Enter any message and press the right soft-key (corresponding to Send). If the client-server application is working properly, the screen of the server phone will display the message sent by the client and the client screen will

now display a message sent by the server in response. The response message from the server is the original client message in reverse.

6) Try various features of the phone simulator including the different look-and feel options.

Week - 6 Authentication with a Web Server

6.1 Write a sample program to show how to make a SOCKET Connection from j2me phone.

This J2ME sample program shows how to how to make a SOCKET Connection from a J2ME Phone. Many a times there is a need to connect backend HTTP server from the J2ME application. shows how to make a SOCKET connection from the phone to port 80.

6.2 Login to HTTP Server from a J2ME Program

This J2ME sample program shows how to display a simple LOGIN SCREEN on the J2ME phone and how to authenticate to a HTTP server.

Many J2ME applications for security reasons require the authentication of the user. This free J2ME sample program, shows how a J2ME application can do authentication to the backend server.

Note: Use Apache Tomcat Server as Web Server and Mysql as Database Server.

Week - 7 & 8 Web Application using J2ME

The following should be carried out with respect to the given set of application domains: (Assume that the Server is connected to the well-maintained database of the given domain. Mobile Client is to be connected to the Server and fetch the required data value/information)

- Students Marks Enquiry
- Town/City Movie Enquiry
- Railway/Road/Air (For example PNR) Enquiry/Status
- Sports (say, Cricket) Update
- Town/City Weather Update
- Public Exams (say Intermediate or SSC)/ Entrance (Say EAMCET) Results Enquiry

Divide Student into Batches and suggest them to design database according to their domains and render information according the requests.

MALLA REDDY ENGINEERING COLLEGE (Autonomous)

MCA III Year I Semester

L T/P C

- -/- 2

SOFTWARE TESTING METHODOLOGIES AND UML LAB

Unified Modeling Language Lab

Students are divided into batches of 5 each and each batch has to draw the following diagrams using UML for an ATM system whose description is given below.

UML diagrams to be developed are:

- 1. Use Case Diagram.
- 2. Class Diagram.
- 3. Sequence Diagram.
- 4. Collaboration Diagram.
- 5. State Diagram
- 6. Activity Diagram.
- 7. Component Diagram
- 8. Deployment Diagram.
- 9. Test Design.

Description for an ATM System

The software to be designed will control a simulated automated teller machine (ATM) having a magnetic stripe reader for reading an ATM card, a customer console (keyboard and display) for interaction with the customer, a slot for depositing envelopes, a dispenser for cash (in multiples of Rs. 100, Rs. 500 and Rs. 1000), a printer for printing customer receipts, and a key-operated switch to allow an operator to start or stop the machine. The ATM will communicate with the bank's computer over an appropriate communication link. (The software on the latter is not part of the requirements for this problem.)

The ATM will service one customer at a time. A customer will be required to insert an ATM card and enter a personal identification number (PIN) - both of which will be sent to the bank for validation as part of each transaction. The customer will then be able to perform one or more transactions. The card will be retained in the machine until the customer indicates that he/she desires no further transactions, at which point it will be returned except as noted below.

The ATM must be able to provide the following services to the customer:

- 1. A customer must be able to make a cash withdrawal from any suitable account linked to the card, in multiples of Rs. 100 or Rs. 500 or Rs. 1000. Approval must be obtained from the bank before cash is dispensed.
- 2. A customer must be able to make a deposit to any account linked to the card, consisting of cash and/or checks in an envelope. The customer will enter the amount of the deposit into the ATM, subject to manual verification when the envelope is removed from the machine by an

operator. Approval must be obtained from the bank before physically accepting the envelope.

- 3. A customer must be able to make a transfer of money between any two accounts linked to the card.
- 4. A customer must be able to make a balance inquiry of any account linked to the card.
- 5. A customer must be able to abort a transaction in progress by pressing the Cancel key instead of responding to a request from the machine.

The ATM will communicate each transaction to the bank and obtain verification that it was allowed by the bank. Ordinarily, a transaction will be considered complete by the bank once it has been approved. In the case of a deposit, a second message will be sent to the bank indicating that the customer has deposited the envelope. (If the customer fails to deposit the envelope within the timeout period, or presses cancel instead, no second message will be sent to the bank and the deposit will not be credited to the customer.)

If the bank determines that the customer's PIN is invalid, the customer will be required to re-enter the PIN before

a transaction can proceed. If the customer is unable to successfully enter the PIN after three tries, the card will be permanently retained by the machine, and the customer will have to contact the bank to get it back. If a transaction fails for any reason other than an invalid PIN, the ATM will display an explanation of the problem, and will then ask the customer whether he/she wants to do another transaction.

The ATM will provide the customer with a printed receipt for each successful transaction. The ATM will have a key-operated switch that will allow an operator to start and stop the servicing of customers. After turning the switch to the "on" position, the operator will be required to verify and enter the total cash on hand. The machine can only be turned off when it is not servicing a customer. When the switch is moved to the "off" position, the machine will shut down, so that the operator may remove deposit envelopes and reload the machine with cash, blank receipts, etc.

Software Testing Lab

List of Experiments

- 1. Write programs in 'C' Language to demonstrate the working of the following constructs:
- i) do...while ii) while....do iii) if...else iv) switch v) for
- 2. "A program written in 'C' language for Matrix Multiplication fails" Introspect the causes for its failure and write down the possible reasons for its failure.
- 3. Take any system (e.g. ATM system) and study its system specifications and report the various bugs.
- 4. Write the test cases for any known application (e.g. Banking application)
- 5. Create a test plan document for any application (e.g. Library Management System)
- 6. Study of any testing tool (e.g. Win runner)
- 7. Study of any web testing tool (e.g. Selenium)
- 8. Study of any bug tracking tool (e.g. Bugzilla, bugbit)
- 9. Study of any test management tool (e.g. Test Director)
- 10. Study of any open source-testing tool (e.g. Test Link)
- 11. Take a mini project (e.g. University admission, Placement Portal) and execute it.

During the Life cycle of the mini project create the various testing documents* and final test report document.

*Note: To create the various testing related documents refer to the text "Effective Software Testing Methodologies by William E. Perry"